

September Golf Report (with Employee Rounds Included) September 13,995 rounds are better than prior year by 268 but behind budget by 46 rounds.

Regulationcourses were up 600 rounds vs. prior year and up 361 rounds vs. budgetExecutivecourses were down 332 rounds vs. prior year and down 407 rounds vs. budget

Member Member Guest Public Employee

rounds were up 138 rounds vs. prior year and up 155 vs. budget rounds were down 190 rounds vs. prior year and down 119 vs. budget rounds were up 258 rounds vs. prior year and down 149 vs. budget rounds were up 62 rounds vs. prior year and up 67 vs. budget

Unlimited Cards Kachina Cards Coyote Cards Range Ball Key

sales are up 8 vs. prior year and up 7 vs. budget sales are down 7 vs. prior year and down 2 vs. budget sales are down 1 vs. prior year and down 2 vs. budget sales are down 10 vs. vs. prior year and up 14 vs. budget

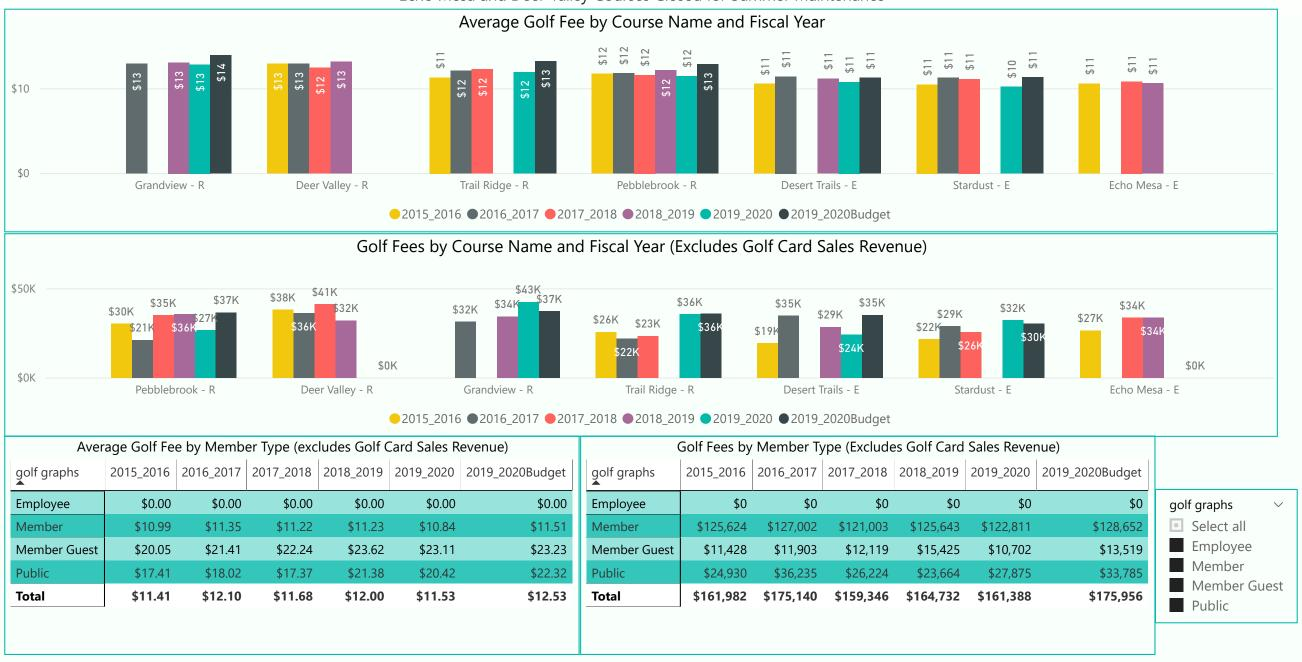
See charts that follow for further details



### **RECREATION CENTERS OF SUN CITY WEST, INC.**

**Monthly Golf Statistics** 

Public Golf Fees \$4,211 favorable to prior year with Member and Guest unfavorable to prior year and budget Echo Mesa and Deer Valley Courses Closed for Summer Maintenance



### **RECREATION CENTERS OF SUN CITY WEST, INC.**

Monthly Golf Statistics

SUN CITY West

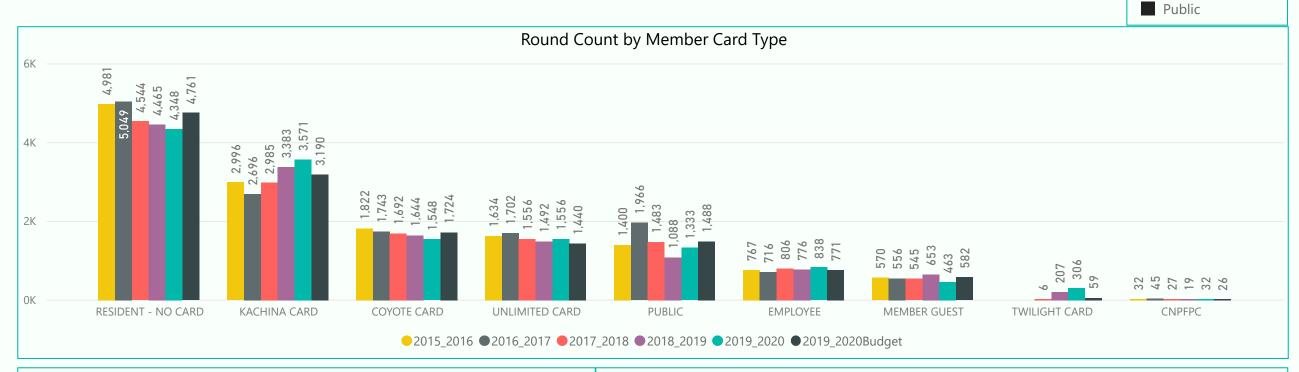
September Regulation Rounds Ahead of Prior Year and Budget, 600 and 361 respectively Twilight Rounds up 293 vs. Budget and also 293 vs. Prior Year golf graphs

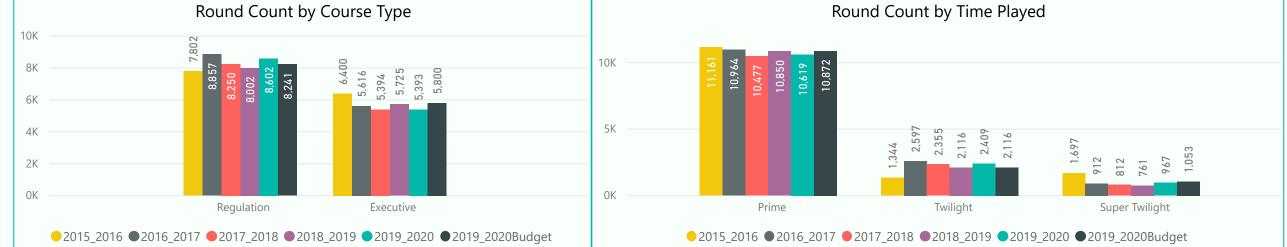
Select allEmployee

Member

Member Guest

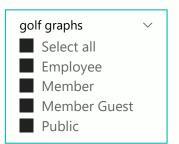
 $\sim$ 

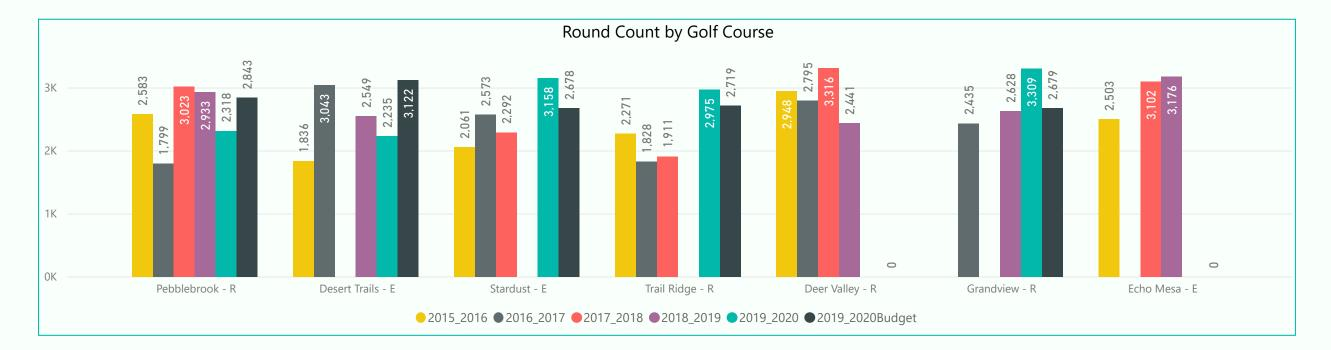






Coors Light Challenge held at Pebblebrook Golf Course, sold out Green Team instruction held at Stardust Golf Course Echo Mesa and Deer Valley Courses Closed for Summer Maintenance





Executive	2015_2016 6,400	5,616	5,394	5,725	5,393	2019_2020Budget 5,800
Regulation	7,802	8,857	8,250	8,002	8,602	8,241
Total	14,202	14,473	13,644	13,727	13,995	14,041

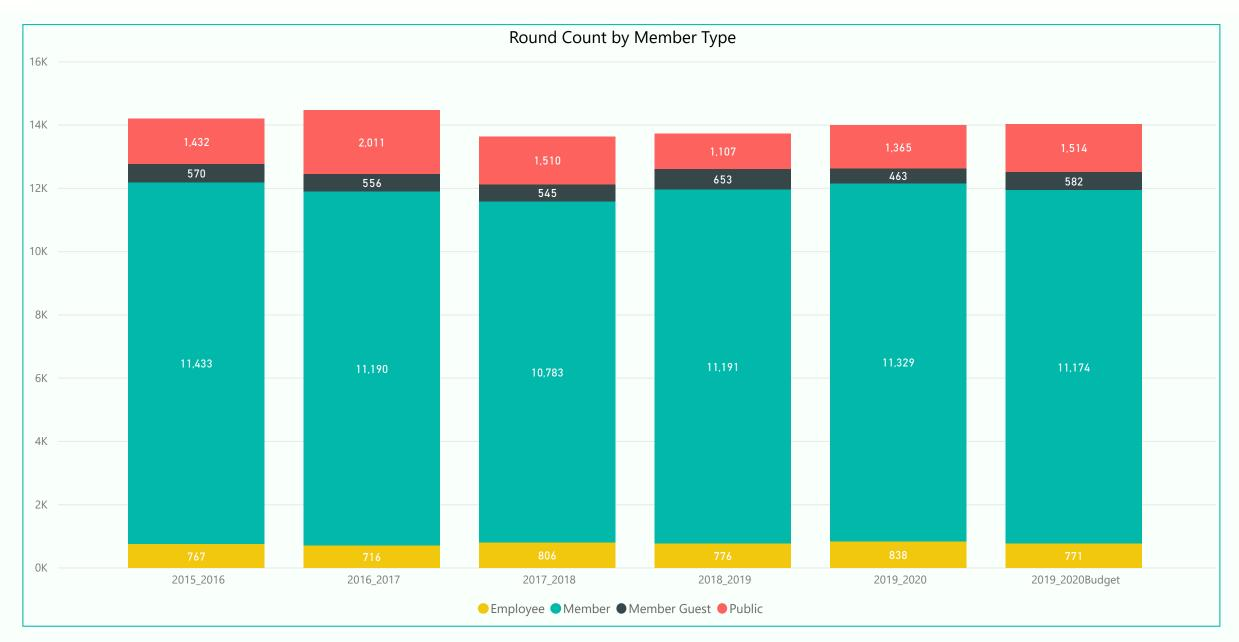
Public	1,432	2,011	1,510	1,107	1,365	1,514
Member Guest	570	556	545	653	463	582
Member	11,433	11,190	10,783	11,191	11,329	11,174
Employee	767	716	806	776	838	771
golf graphs	2015_2016	2016_2017	2017_2018	2018_2019	2019_2020	2019_2020Budget



#### **RECREATION CENTERS OF SUN CITY WEST, INC.**

**Monthly Golf Statistics** 

Member and Employee Round Counts are ahead of Both Budget and Prior Year





September Fiscal Year to Date (Includes Employee Rounds)

2019-20 Fiscal Year to Date 37,473 rounds are better than both prior year and budget, by 1,162 rounds and 345 rounds respectively.

Regulationcourses were up 1,380 rounds vs. prior year and up 1,043 rounds vs. budgetExecutivecourses were down 218 rounds vs. prior year and down 698 rounds vs. budget

Memberrounds were up 791 rounds vs. prior year and up 729 vs. budgetMember Guestrounds were down 292 rounds vs. prior year and down 222 vs. budgetPublicrounds were up 281 rounds vs. prior year and down 580 vs. budgetEmployeerounds were up 382 rounds vs. prior year and up 418 vs. budget

Unlimited Cardssales are up 12 vs. prior year and up 12 vs. budgetKachina Cardssales are down 6 vs. prior year and even vs. budgetCoyote Cardssales are even vs. prior year and down 4 vs. budgetRange Ball Keysales are down 2 vs. prior year and up 36 vs. budget

- Sep 2, 2018 Sep 26 - Oct 22, 2019		
Oct 24 - Nov 19, 2019	May 28 - Oct 16, 2018	
Oct 24 - Nov 19, 2019	May 29 - Oct 17, 2017	
Sep 26 - Oct 22, 2019	May 28 - Oct 23, 2019	
Oct 24 - Nov 19, 2019	Jul 16 - Oct 16, 2018	
Sep 26 - Oct 22, 2019	Jul 1 - Oct 23, 2019	
Sep 26 - Oct 22, 2019	Jul 10 - Oct 17, 2017	
	Oct 24 - Nov 19, 2019 Sep 26 - Oct 22, 2019 Oct 24 - Nov 19, 2019 Sep 26 - Oct 22, 2019	Oct 24 - Nov 19, 2019 May 29 - Oct 17, 2017   Sep 26 - Oct 22, 2019 May 28 - Oct 23, 2019   Oct 24 - Nov 19, 2019 Jul 16 - Oct 16, 2018   Sep 26 - Oct 22, 2019 Jul 1 - Oct 23, 2019

#### golf graphs **RECREATION CENTERS OF SUN CITY WEST, INC.** Employee **YTD Golf Statistics** Member Member and Public Golf Fees higher than prior year but behind Budget UN CITY west Member Guest Grandview Golf Fees ahead of both prior year and budget, Deer Valley and Echo Mesa closed for Summer Maintenance Public Average Golf Fee by Course Name and Fiscal Year \$12 \$12 \$11 \$11 \$11 \$11 \$11 \$10 \$1 \$1, \$10 \$11 \$11 \$11 \$10 \$11 \$10 \$10 \$13 \$13 \$13 \$13 \$10 \$0 Grandview - R Deer Valley - R Trail Ridge - R Pebblebrook - R Desert Trails - E Stardust - E Echo Mesa - E ●2015 2016 ●2016 2017 ●2017 2018 ●2018 2019 ●2019 2020 ●2019 2020Budget Golf Fees by Course Name and Fiscal Year (Excludes Golf Card Sales Revenue) \$105K \$102K \$97K \$97K \$87K \$82K \$93K \$89K \$90K \$87K \$84K \$88K \$86K \$0.1M \$83K \$76K 573K \$72K \$631 \$61K \$931 \$57 \$78 \$38ł \$21 \$16k \$7K \$0K \$0K \$0.0M Pebblebrook - R Trail Ridge - R Desert Trails - E Grandview - R Stardust - E Deer Valley - R Echo Mesa - E ●2015\_2016 ●2016\_2017 ●2017\_2018 ●2018\_2019 ●2019\_2020 ●2019\_2020Budget Average Golf Fee by Member Type (excludes Golf Card Sales Revenue) Golf Fees by Member Type (Excludes Golf Card Sales Revenue) golf graphs golf graphs 2015\_2016 2016\_2017 2017\_2018 2018\_2019 2019\_2020 2019\_2020Budget 2015\_2016 2016\_2017 2017\_2018 2018\_2019 2019\_2020 2019\_2020Budget \$0 \$0 \$0 Employee \$0.00 \$0.00 \$0.00 \$0.00 Employee \$0 \$0 \$0 \$0.00 \$0.00 \$331,618 Member \$10.57 \$11.25 \$11.04 \$11.01 \$10.78 \$11.28 Member \$315,015 \$326,660 \$317,013 \$323,164 \$325,015 \$29,582 Member Guest \$19.83 \$21.52 \$22.97 \$23.89 \$23.73 \$23.23 Member Guest \$29,266 \$30,417 \$36,002 \$28,829 \$33,376

Public

Total

\$66,716

\$411,313

\$98,494

\$454,420

\$70,823

\$418,252

\$71,826

\$430,992

\$73,778

\$427,622

\$92,467

\$457,461

Public

Total

\$17.28

\$11.01

\$18.09

\$12.00

\$17.68

\$11.55

\$22.05

\$11.87

\$20.85

\$11.41

\$22.45

\$12.32

SUN CITY WEST

> Regulation rounds favorable to both prior year and budget, 1,380 and 1,043 respectively. Prime time and Twilight rounds are ahead of both prior year and budget.

golf graphs

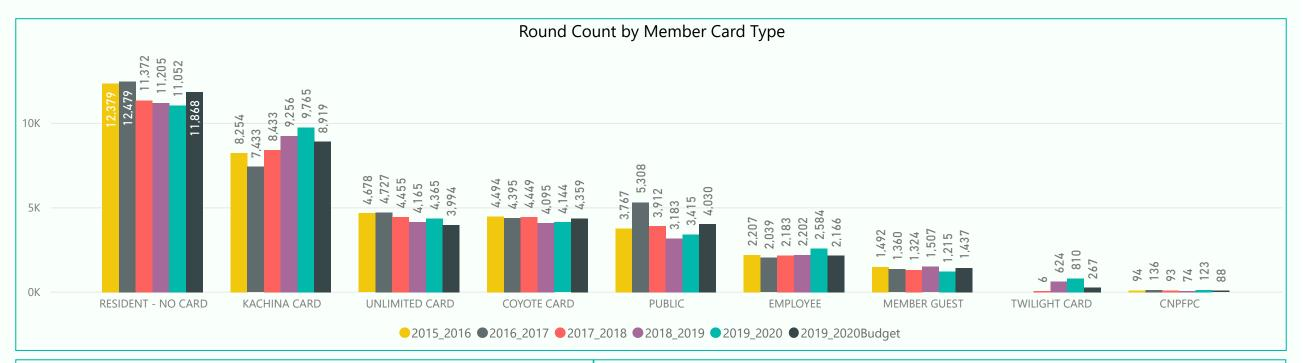
Public

Select all

Employee Member

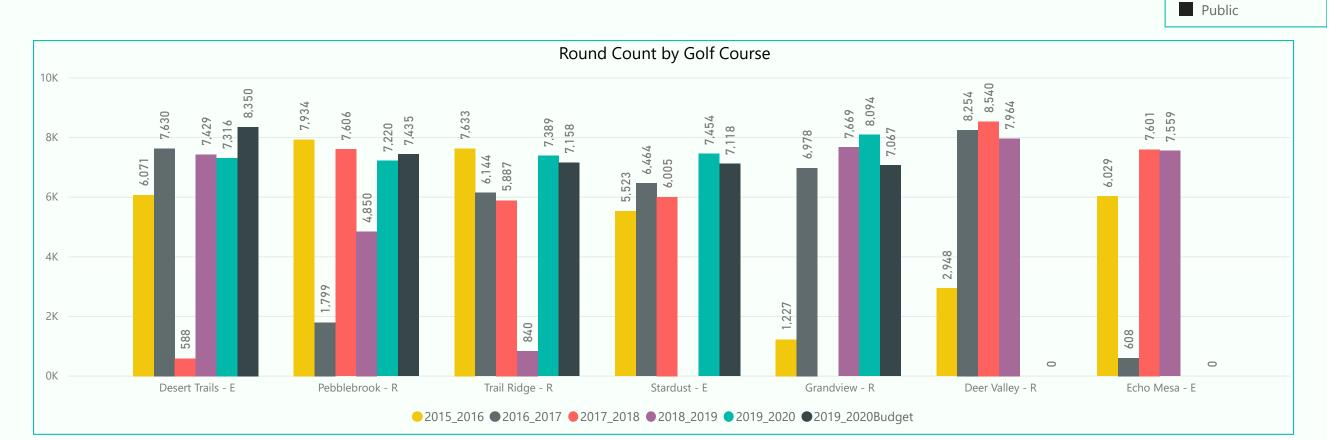
Member Guest

 $\sim$ 



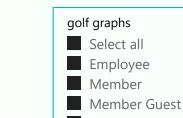


Member, Public and Employee rounds are higher than prior year, with Member and Employee rounds higher than Budget.



Course Type	2015_2016	2016_2017	2017_2018	2018_2019	2019_2020	2019_2020Budget
Executive	17,623	14,702	14,194	14,988	14,770	15,468
Regulation	19,742	23,175	22,033	21,323	22,703	21,660
Total	37,365	37,877	36,227	36,311	37,473	37,128

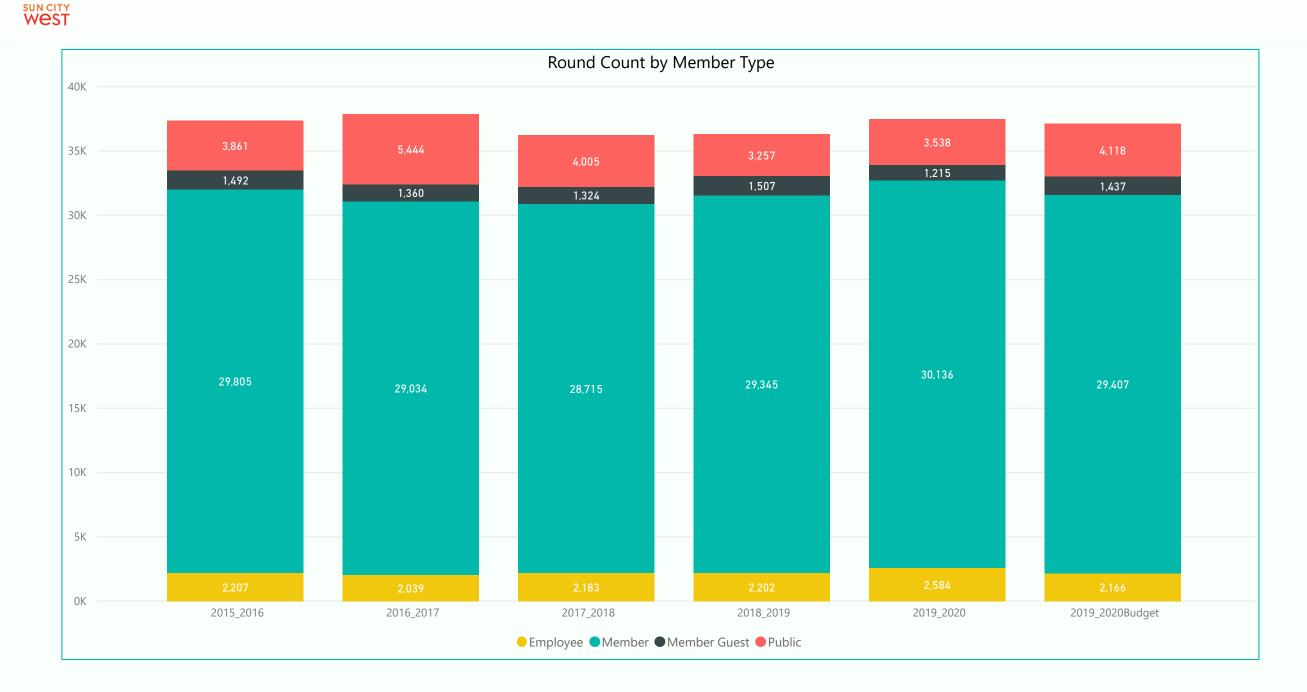
2015_2016	2016_2017	2017_2018	2018_2019	2019_2020	2019_2020Budget
2,207	2,039	2,183	2,202	2,584	2,166
29,805	29,034	28,715	29,345	30,136	29,407
1,492	1,360	1,324	1,507	1,215	1,437
3,861	5,444	4,005	3,257	3,538	4,118
37,365	37,877	36,227	36,311	37,473	37,128
	2,207 29,805 1,492 3,861	2,207   2,039     29,805   29,034     1,492   1,360     3,861   5,444	2,207   2,039   2,183     29,805   29,034   28,715     1,492   1,360   1,324     3,861   5,444   4,005	2,2072,0392,1832,20229,80529,03428,71529,3451,4921,3601,3241,5073,8615,4444,0053,257	2,2072,0392,1832,2022,58429,80529,03428,71529,34530,1361,4921,3601,3241,5071,2153,8615,4444,0053,2573,538



 $\sim$ 

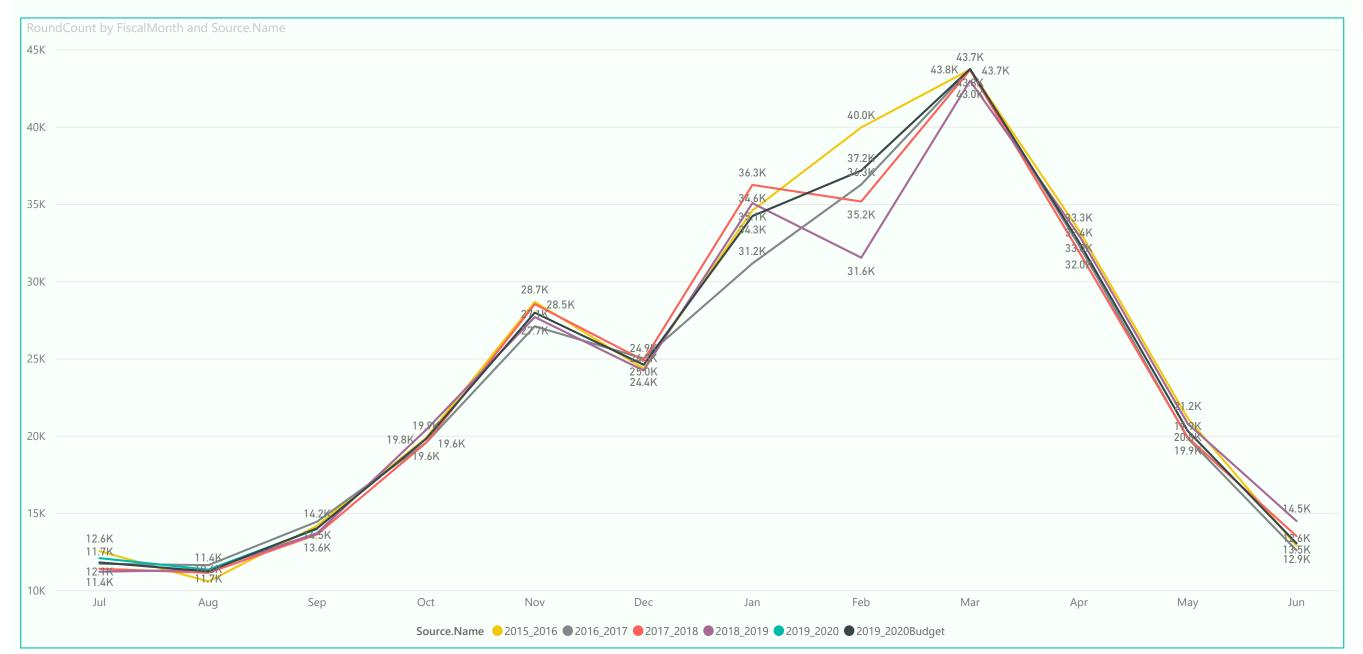


M

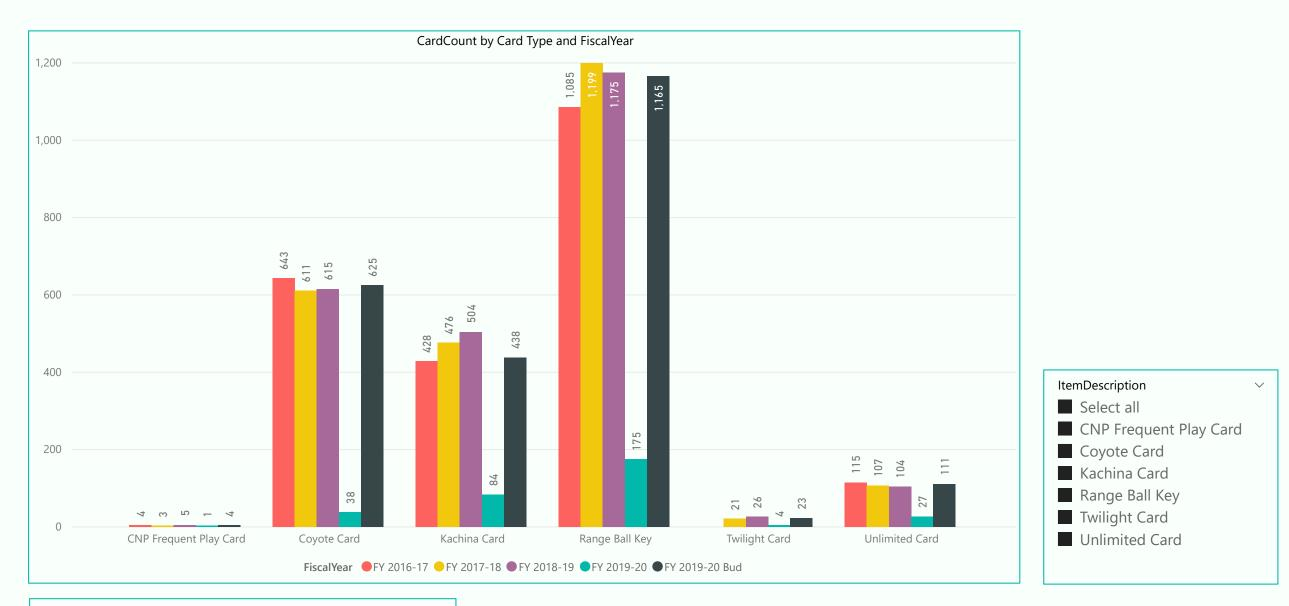


September YTD 37,473 rounds are better than both prior year and budget, by 1,162 rounds and 345 rounds respectively.

SUN CITY WEST

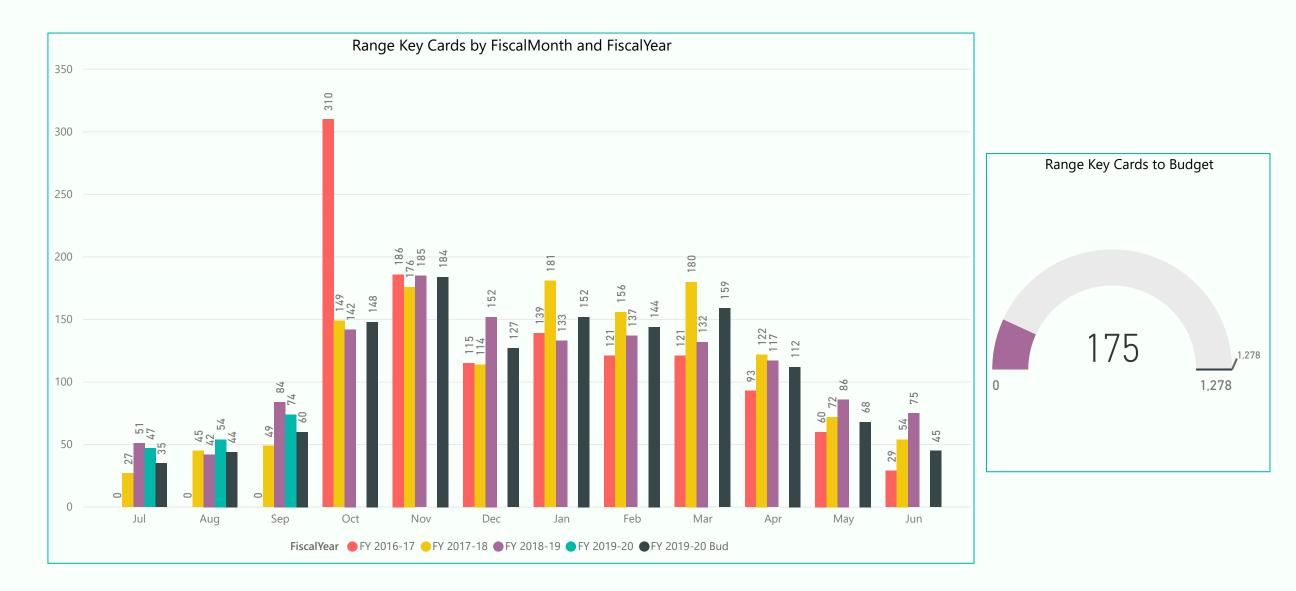






Range Ball Key Program was introduced in October 2016





Range Ball Key Program was introduced in October 2016



