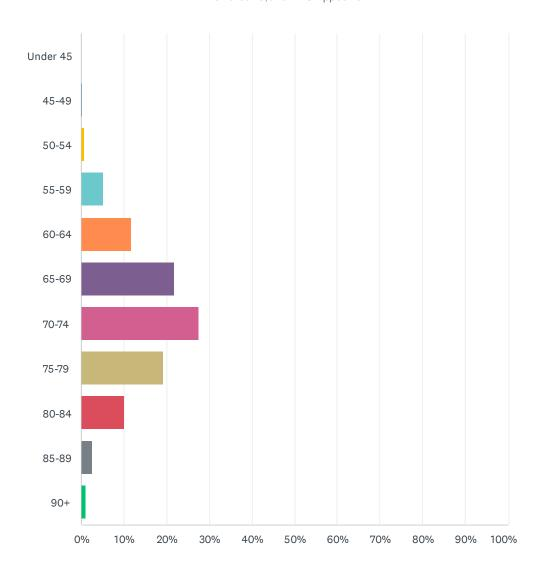
Q1 What is your Member ID

Answered: 5,057 Skipped: 0

Q2 How old are you?

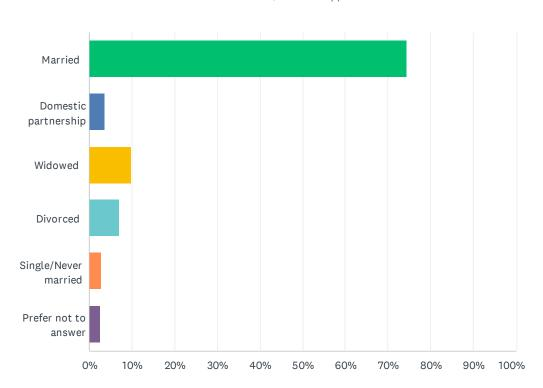
Answered: 5,020 Skipped: 37



ANSWER CHOICES	RESPONSES	
Under 45	0.04%	2
45-49	0.12%	6
50-54	0.70%	35
55-59	5.12%	257
60-64	11.77%	591
65-69	21.71%	1,090
70-74	27.47%	1,379
75-79	19.28%	968
80-84	10.08%	506
85-89	2.61%	131
90+	1.10%	55
TOTAL		5,020

Q3 Are you:

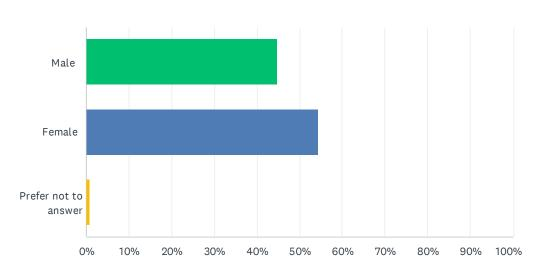
Answered: 5,011 Skipped: 46



ANSWER CHOICES	RESPONSES	
Married	74.46%	3,731
Domestic partnership	3.55%	178
Widowed	9.74%	488
Divorced	7.02%	352
Single/Never married	2.77%	139
Prefer not to answer	2.45%	123
TOTAL		5,011

Q4 Are you:

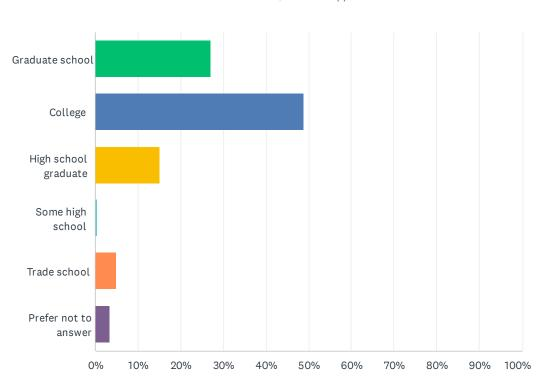
Answered: 5,030 Skipped: 27



ANSWER CHOICES	RESPONSES	
Male	44.81%	2,254
Female	54.35%	2,734
Prefer not to answer	0.83%	42
TOTAL		5,030

Q5 What is your highest level of education?

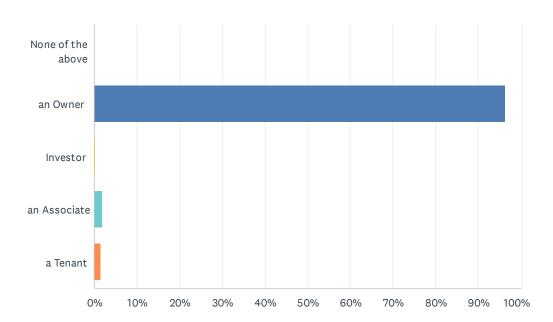




ANSWER CHOICES	RESPONSES	
Graduate school	27.14%	1,366
College	48.92%	2,462
High school graduate	15.04%	757
Some high school	0.52%	26
Trade school	4.89%	246
Prefer not to answer	3.50%	176
TOTAL		5,033

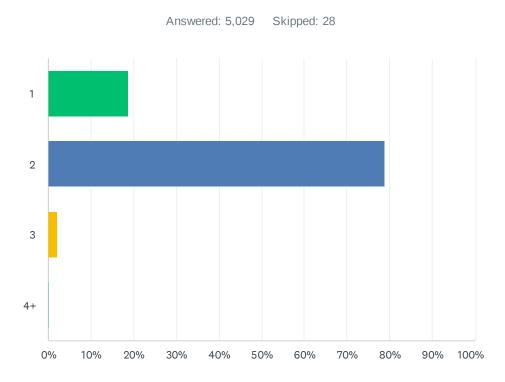
Q6 Are you:

Answered: 5,038 Skipped: 19



ANSWER CHOICES	RESPONSES	
None of the above	0.00%	0
an Owner	96.43%	4,858
Investor	0.20%	10
an Associate	1.95%	98
a Tenant	1.43%	72
TOTAL		5,038

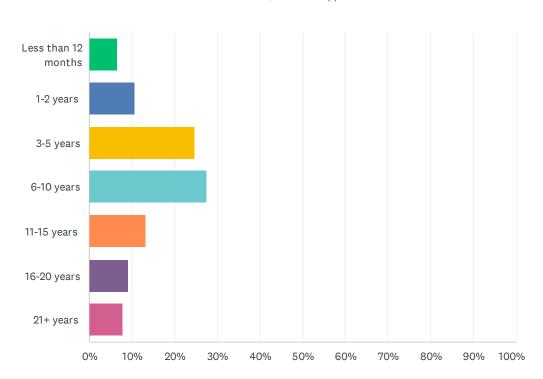
Q7 How many people live in your household?



ANSWER CHOICES	RESPONSES	
1	18.69%	940
2	78.90%	3,968
3	2.13%	107
4+	0.28%	14
TOTAL		5,029

Q8 How long have you lived in Sun City West?

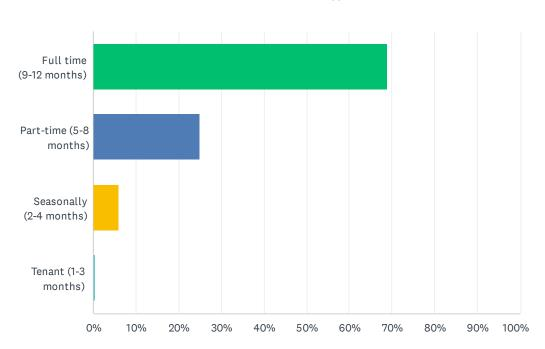
Answered: 4,816 Skipped: 241



ANSWER CHOICES	RESPONSES	
Less than 12 months	6.69%	322
1-2 years	10.76%	518
3-5 years	24.77%	1,193
6-10 years	27.53%	1,326
11-15 years	13.29%	640
16-20 years	9.12%	439
21+ years	7.85%	378
TOTAL		4,816

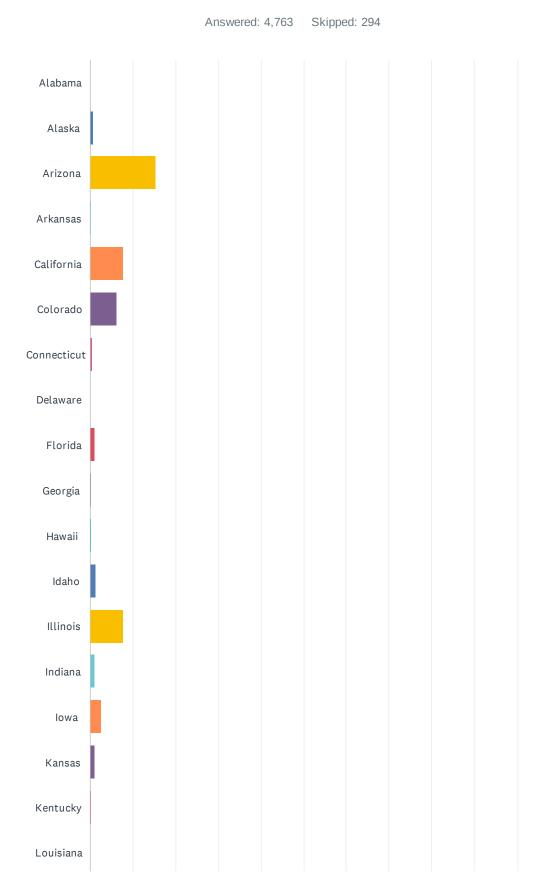
Q9 Do you live in Sun City West:

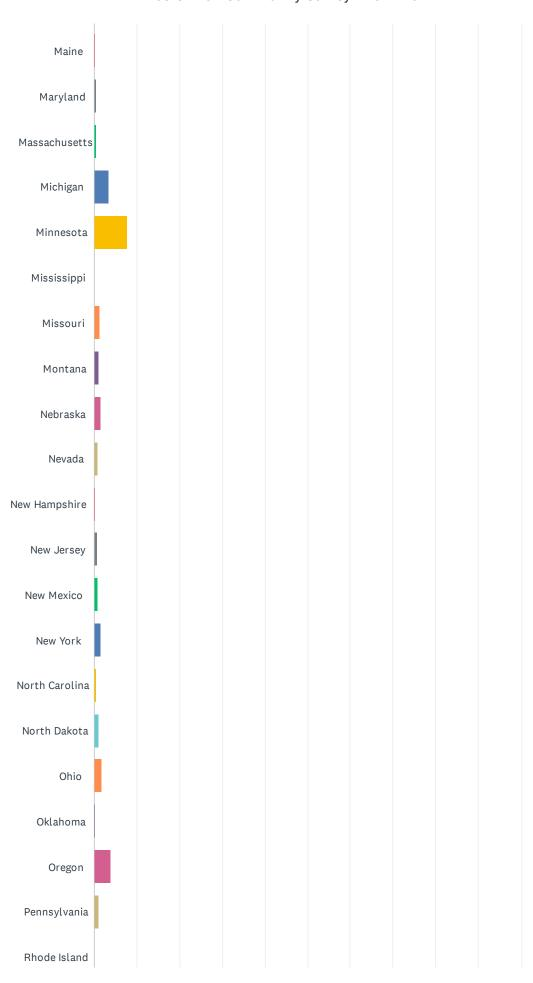




ANSWER CHOICES	RESPONSES	
Full time (9-12 months)	68.86%	3,312
Part-time (5-8 months)	24.86%	1,196
Seasonally (2-4 months)	5.93%	285
Tenant (1-3 months)	0.35%	17
TOTAL	4	4,810

Q10 Where did you live prior to moving to Sun City West (please select from the drop down or fill in the blank)?





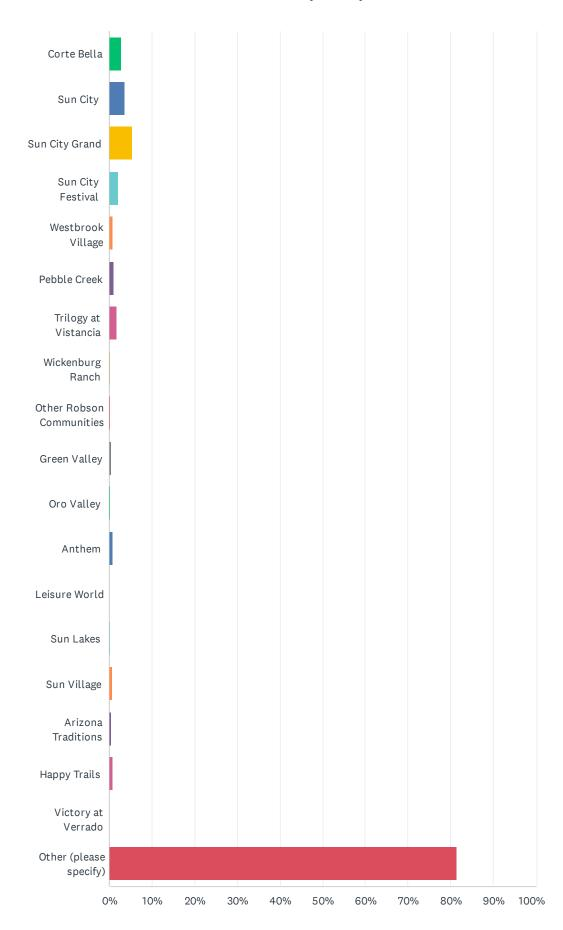


ANSWER CHOICES	RESPONSES	
Alabama	0.08%	4
Alaska	0.69%	33
Arizona	15.31%	729
Arkansas	0.13%	6
California	7.77%	370
Colorado	6.26%	298
Connecticut	0.50%	24
Delaware	0.08%	4
Florida	1.07%	51
Georgia	0.31%	15
Hawaii	0.25%	12
Idaho	1.22%	58
Illinois	7.66%	365
Indiana	1.13%	54
Iowa	2.46%	117
Kansas	1.07%	51
Kentucky	0.19%	9
Louisiana	0.08%	4
Maine	0.25%	12
Maryland	0.36%	17
Massachusetts	0.52%	25
Michigan	3.51%	167
Minnesota	7.58%	361
Mississippi	0.00%	0
Missouri	1.26%	60
Montana	1.05%	50
Nebraska	1.53%	73
Nevada	0.94%	45
New Hampshire	0.23%	11
New Jersey	0.57%	27
New Mexico	0.84%	40
New York	1.45%	69

Ohio	1.76%	84
Oklahoma	0.23%	11
Oregon	3.88%	185
Pennsylvania	0.99%	47
Rhode Island	0.06%	3
South Carolina	0.21%	10
South Dakota	0.86%	41
Tennessee	0.48%	23
Texas	1.78%	85
Utah	0.59%	28
Vermont	0.08%	4
Virginia	0.67%	32
Washington	11.21%	534
West Virginia	0.04%	2
Wisconsin	5.48%	261
Wyoming	0.50%	24
Canada	2.04%	97
Mexico	0.02%	1
Other (please specify)	1.24%	59
TOTAL		4,763

Q11 Did you MOVE HERE FROM any of these other HOA Master Planned Communities? If so, please select all that apply.

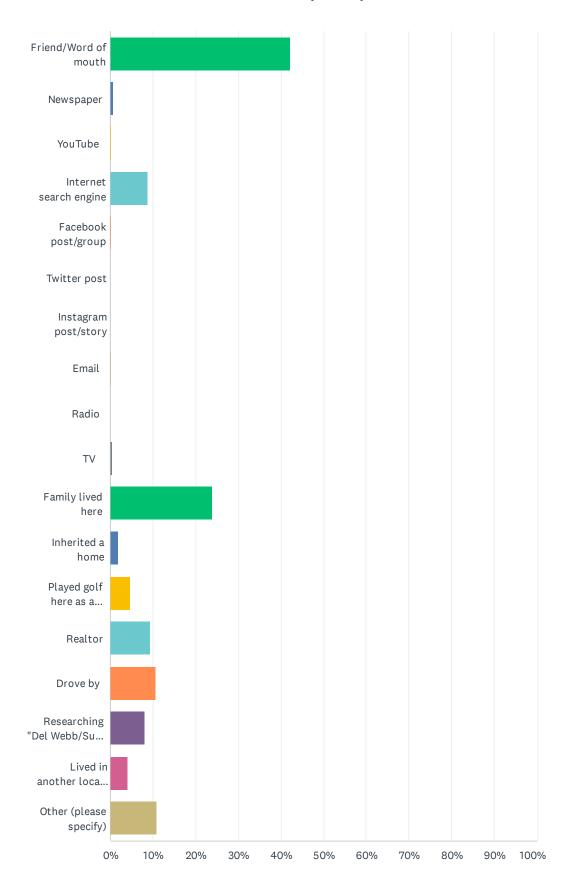
Answered: 1,598 Skipped: 3,459



ANSWER CHOICES	RESPONSES	
Corte Bella	2.69%	43
Sun City	3.63%	58
Sun City Grand	5.32%	85
Sun City Festival	2.19%	35
Westbrook Village	0.94%	15
Pebble Creek	1.00%	16
Trilogy at Vistancia	1.75%	28
Wickenburg Ranch	0.31%	5
Other Robson Communities	0.31%	5
Green Valley	0.38%	6
Oro Valley	0.19%	3
Anthem	0.94%	15
Leisure World	0.06%	1
Sun Lakes	0.31%	5
Sun Village	0.56%	9
Arizona Traditions	0.50%	8
Happy Trails	0.88%	14
Victory at Verrado	0.06%	1
Other (please specify)	81.48%	1,302
Total Respondents: 1,598		

Q12 How did you hear about Sun City West? Select all that apply.

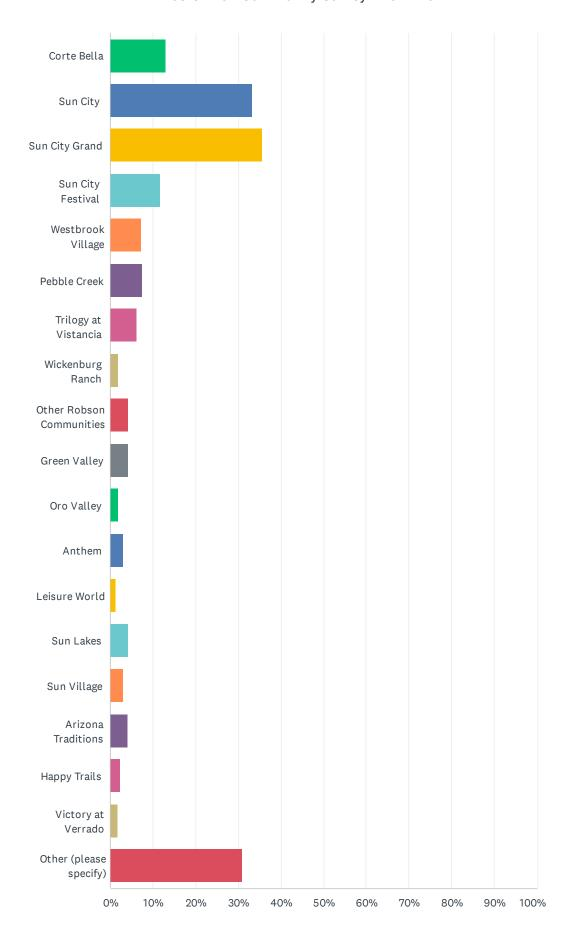
Answered: 4,790 Skipped: 267



ANSWER CHOICES	RESPONSES	5
Friend/Word of mouth	42.23%	2,023
Newspaper	0.69%	33
YouTube	0.29%	14
Internet search engine	8.83%	423
Facebook post/group	0.21%	10
Twitter post	0.02%	1
Instagram post/story	0.02%	1
Email	0.23%	11
Radio	0.04%	2
TV	0.33%	16
Family lived here	23.92%	1,146
Inherited a home	1.96%	94
Played golf here as a non-resident	4.59%	220
Realtor	9.31%	446
Drove by	10.65%	510
Researching "Del Webb/Sun Cities"	8.20%	393
Lived in another local age-restricted community and liked SCW better	4.05%	194
Other (please specify)	10.96%	525
Total Respondents: 4,790		

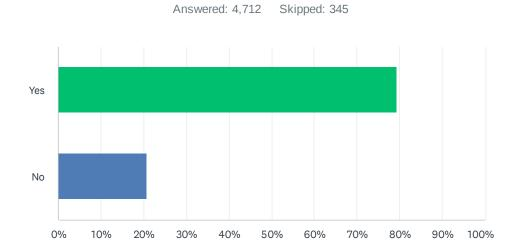
Q13 Which if any of these other HOA Master Planned Communities did you CONSIDER MOVING TO before deciding to move to SCW? Select all that apply.

Answered: 3,319 Skipped: 1,738



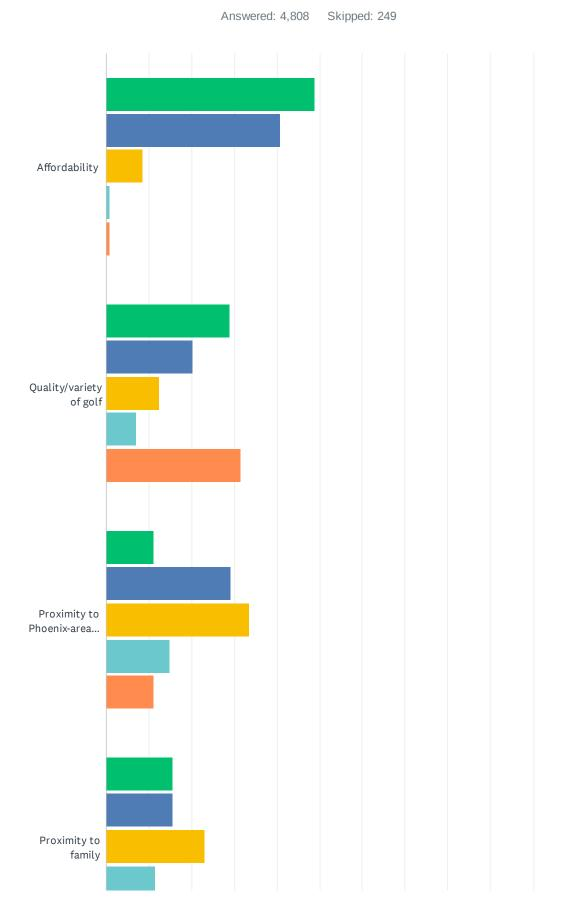
ANSWER CHOICES	RESPONSES	
Corte Bella	13.02%	432
Sun City	33.29%	1,105
Sun City Grand	35.70%	1,185
Sun City Festival	11.72%	389
Westbrook Village	7.29%	242
Pebble Creek	7.56%	251
Trilogy at Vistancia	6.24%	207
Wickenburg Ranch	1.99%	66
Other Robson Communities	4.28%	142
Green Valley	4.19%	139
Oro Valley	2.02%	67
Anthem	3.04%	101
Leisure World	1.21%	40
Sun Lakes	4.16%	138
Sun Village	2.95%	98
Arizona Traditions	4.10%	136
Happy Trails	2.26%	75
Victory at Verrado	1.81%	60
Other (please specify)	30.82%	1,023
Total Respondents: 3,319		

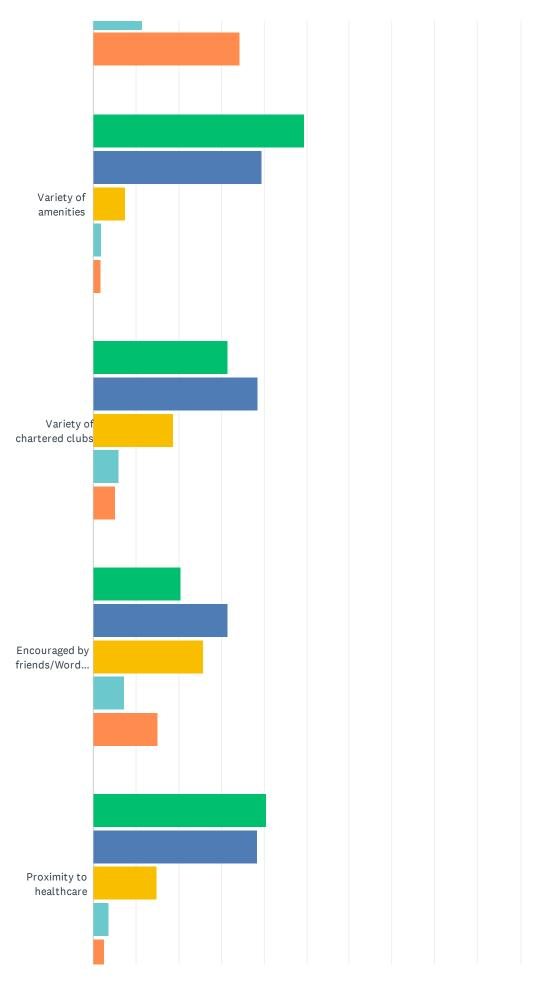
Q14 Do you believe SCW's annual dues are fair and reasonable for the value you receive?

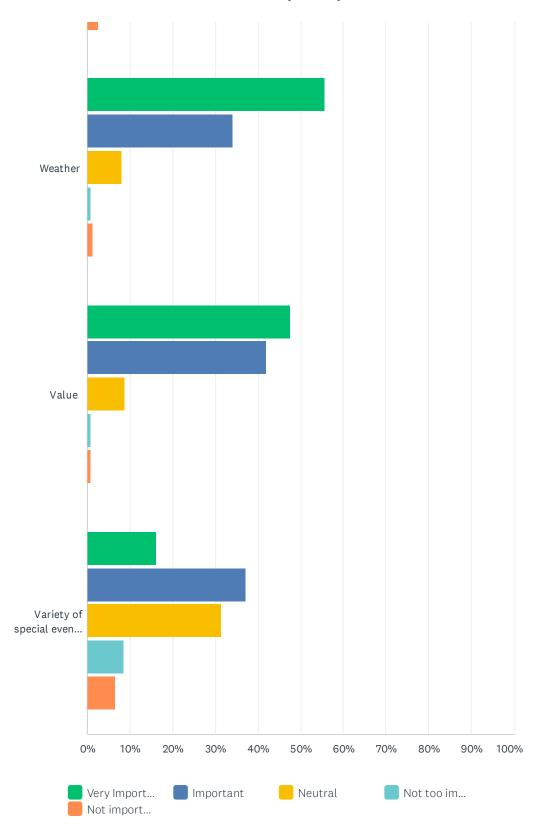


ANSWER CHOICES	RESPONSES	
Yes	79.37%	3,740
No	20.63%	972
TOTAL		4,712

Q15 Please rank your deciding factors when choosing to move to SCW.





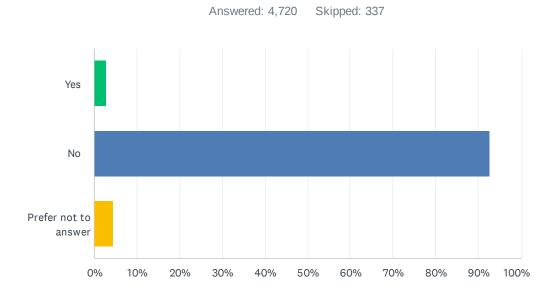


	VERY IMPORTANT	IMPORTANT	NEUTRAL	NOT TOO IMPORTANT	NOT IMPORTANT AT ALL	TOTAL	WEIGHTED AVERAGE
Affordability	48.91% 2,262	40.82% 1,888	8.61% 398	0.91% 42	0.76% 35	4,625	4.36
Quality/variety of golf	29.03% 1,313	20.19% 913	12.27% 555	6.99% 316	31.53% 1,426	4,523	3.08
Proximity to Phoenix- area amenities	11.13% 499	29.23% 1,311	33.56% 1,505	14.98% 672	11.10% 498	4,485	3.14
Proximity to family	15.49% 685	15.67% 693	23.04% 1,019	11.42% 505	34.37% 1,520	4,422	2.66
Variety of amenities	49.52% 2,299	39.48% 1,833	7.39% 343	1.96% 91	1.66% 77	4,643	4.33
Variety of chartered clubs	31.47% 1,441	38.52% 1,764	18.85% 863	5.94% 272	5.22% 239	4,579	3.85
Encouraged by friends/Word of mouth	20.37% 909	31.58% 1,409	25.84% 1,153	7.17% 320	15.04% 671	4,462	3.35
Proximity to healthcare	40.55% 1,857	38.41% 1,759	15.00% 687	3.54% 162	2.51% 115	4,580	4.11
Weather	55.67% 2,595	34.07% 1,588	8.13% 379	0.86% 40	1.27% 59	4,661	4.42
Value	47.51% 2,157	42.03% 1,908	8.83% 401	0.75% 34	0.88%	4,540	4.35
Variety of special event programming	16.21% 724	37.12% 1,658	31.43% 1,404	8.62% 385	6.63% 296	4,467	3.48

Q16 Are there other factors that convinced you to move to SCW that you'd like us to know about?

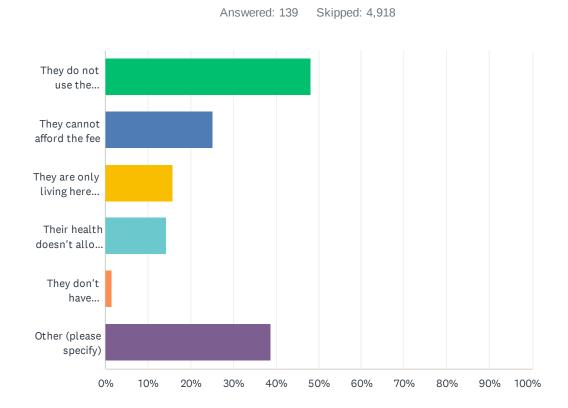
Answered: 2,435 Skipped: 2,622

Q17 Have any members of your household chosen not to purchase elective membership in the Association?



ANSWER CHOICES	RESPONSES	
Yes	2.75%	130
No	92.69%	4,375
Prefer not to answer	4.56%	215
TOTAL		4,720

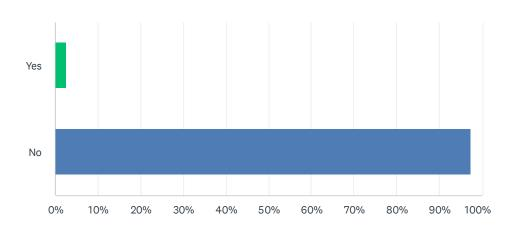
Q18 If you have members of your household who have chosen not to purchase elective membership in the Association, please let us know why. Select all that apply.



ANSWER CHOICES	RESPONSES	
They do not use the facilities	48.20%	67
They cannot afford the fee	25.18%	35
They are only living here temporarily	15.83%	22
Their health doesn't allow them to use the amenities	14.39%	20
They don't have transportation to get to the rec centers	1.44%	2
Other (please specify)	38.85%	54
Total Respondents: 139		

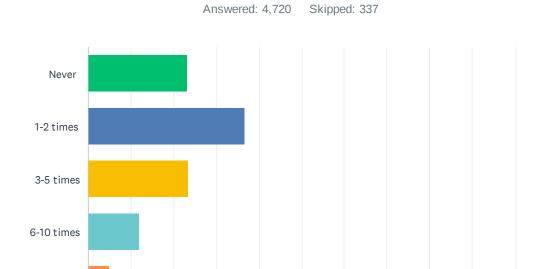
Q19 Do you have adult children (19+) living with you?





ANSWER CHOICES	RESPONSES	
Yes	2.47%	117
No	97.53%	4,614
TOTAL		4,731

Q20 In an average year, how often do you bring paid guests to the rec centers?



11+

0%

10%

20%

30%

40%

50%

60%

70%

80%

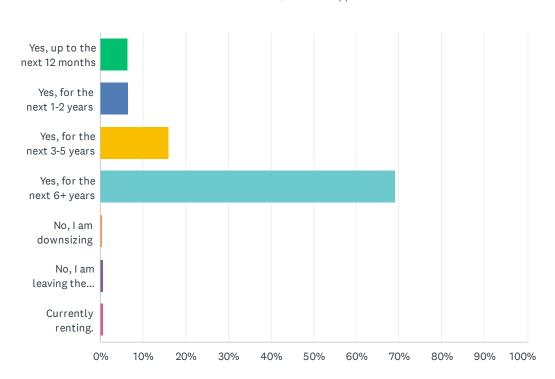
ANSWER CHOICES	RESPONSES	
Never	23.20%	1,095
1-2 times	36.57%	1,726
3-5 times	23.50%	1,109
6-10 times	11.84%	559
11+	4.89%	231
TOTAL		4,720

100%

90%

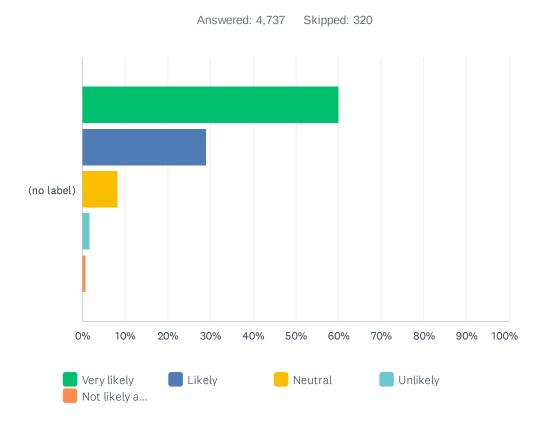
Q21 Do you plan to stay in your current home?

Answered: 4,695 Skipped: 362



ANSWER CHOICES	RESPONSES
Yes, up to the next 12 months	6.45% 303
Yes, for the next 1-2 years	6.54%
Yes, for the next 3-5 years	16.06% 75
Yes, for the next 6+ years	69.01% 3,24
No, I am downsizing	0.47%
No, I am leaving the community	0.72%
Currently renting.	0.75%
TOTAL	4,699

Q22 How likely are you to recommend SCW to your friends/relatives?

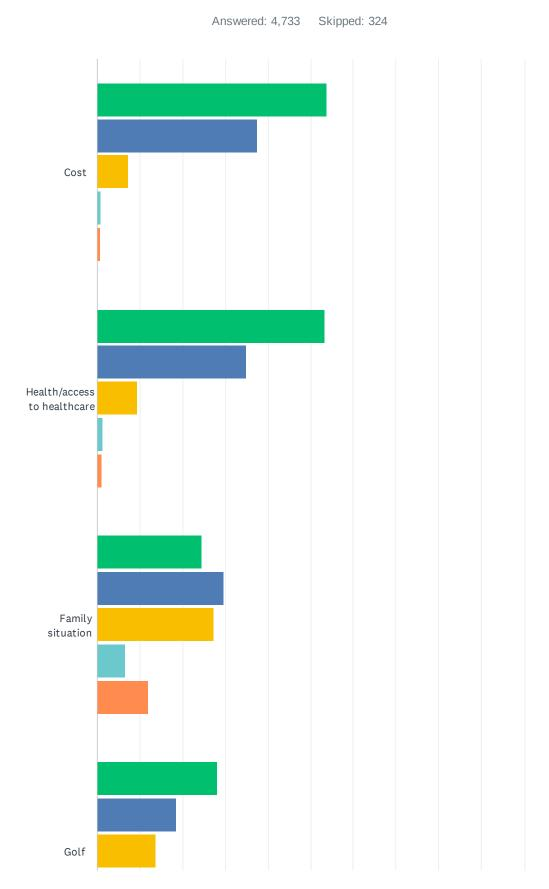


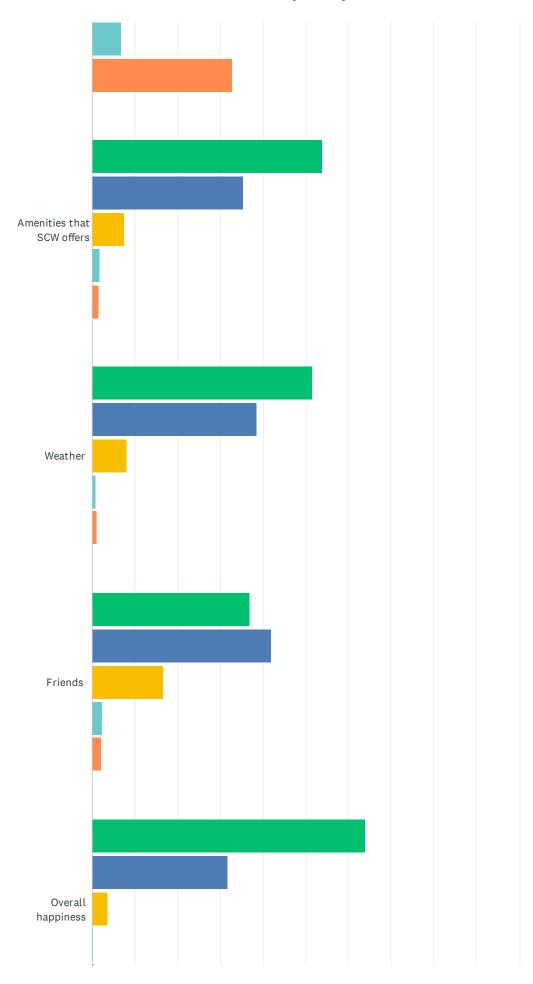
	VERY LIKELY	LIKELY	NEUTRAL	UNLIKELY	NOT LIKELY AT ALL	TOTAL	WEIGHTED AVERAGE
(no label)	60.10%	28.96%	8.30%	1.73%	0.91%	4 707	4.40
	2,847	1,372	393	82	43	4,737	4.46

Q23 Why would you recommend SCW to your friends/relatives?

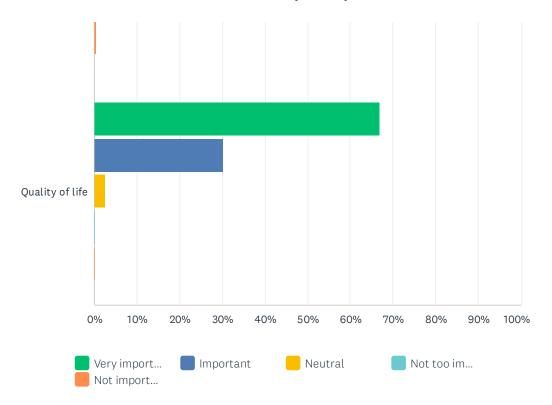
Answered: 3,751 Skipped: 1,306

Q24 Thinking about your future, please rate how the following factors would shape your decision to remain in SCW?





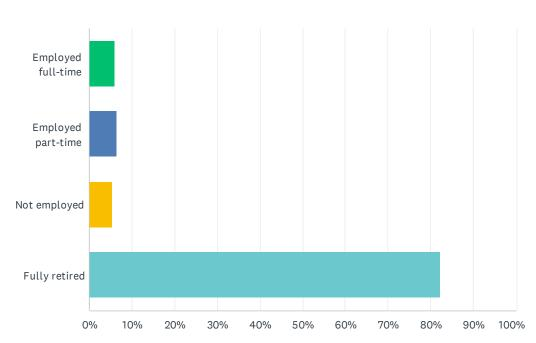
Master Plan Community Survey - 2021-2022



	VERY IMPORTANT	IMPORTANT	NEUTRAL	NOT TOO IMPORTANT	NOT IMPORTANT AT ALL	TOTAL	WEIGHTED AVERAGE
Cost	53.72% 2,481	37.57% 1,735	7.34% 339	0.76% 35	0.61% 28	4,618	4.43
Health/access to healthcare	53.24% 2,466	35.04% 1,623	9.46% 438	1.27% 59	0.99% 46	4,632	4.38
Family situation	24.45% 1,093	29.72% 1,329	27.29% 1,220	6.55% 293	11.99% 536	4,471	3.48
Golf	28.14% 1,273	18.50% 837	13.70% 620	6.92% 313	32.74% 1,481	4,524	3.02
Amenities that SCW offers	53.93% 2,509	35.45% 1,649	7.44% 346	1.66% 77	1.53% 71	4,652	4.39
Weather	51.54% 2,395	38.54% 1,791	8.09% 376	0.82% 38	1.01% 47	4,647	4.39
Friends	36.90% 1,691	42.07% 1,928	16.65% 763	2.29% 105	2.09% 96	4,583	4.09
Overall happiness	64.00% 2,947	31.83% 1,466	3.69% 170	0.15% 7	0.33% 15	4,605	4.59
Quality of life	66.86% 3,111	30.20% 1,405	2.47% 115	0.19%	0.28% 13	4,653	4.63

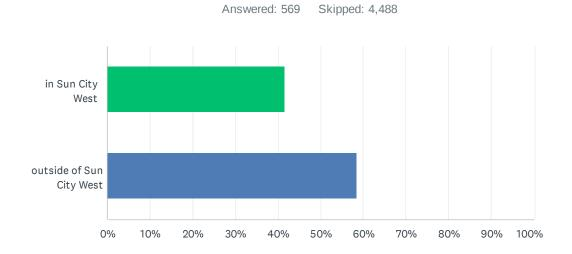
Q25 Please describe your current employment status.





ANSWER CHOICES	RESPONSES	
Employed full-time	5.99%	283
Employed part-time	6.41%	303
Not employed	5.23%	247
Fully retired	82.37%	3,893
TOTAL		4,726

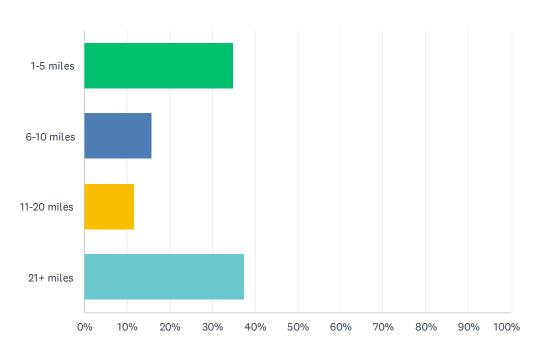
Q26 If you are employed full time or part time, do you work



ANSWER CHOICES	RESPONSES	
in Sun City West	41.48%	236
outside of Sun City West	58.52%	333
TOTAL		569

Q27 If you work outside SCW, how far do you commute one way?

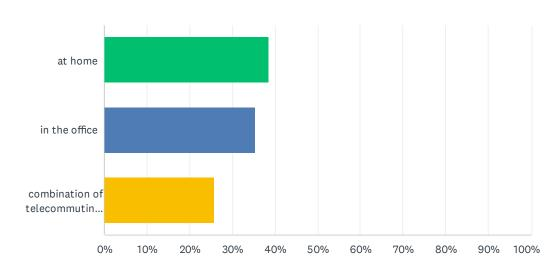




ANSWER CHOICES	RESPONSES	
1-5 miles	34.90%	119
6-10 miles	15.84%	54
11-20 miles	11.73%	40
21+ miles	37.54%	128
TOTAL		341

Q28 Do you work

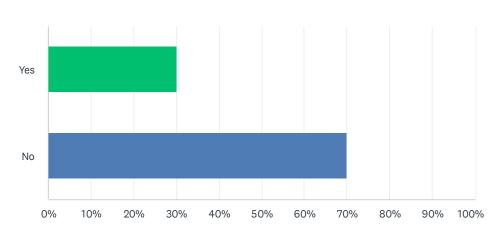
Answered: 502 Skipped: 4,555



ANSWER CHOICES	RESPONSES	
at home	38.65%	194
in the office	35.46%	178
combination of telecommuting and in-office	25.90%	130
TOTAL		502

Q29 Would you consider employment with RCSCW?

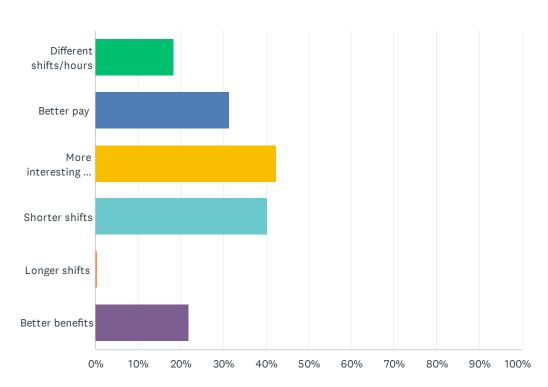




ANSWER CHOICES	RESPONSES	
Yes	30.00%	1,400
No	70.00%	3,267
TOTAL		4,667

Q30 If you would not consider employment with RCSCW, what might change your mind? Select all that apply.





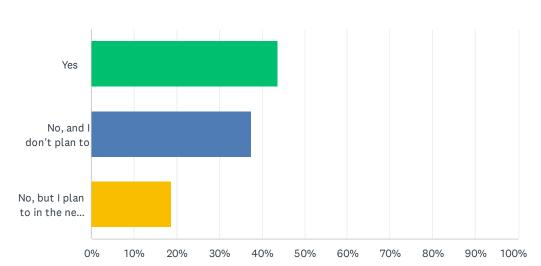
ANSWER CHOICES	RESPONSES	
Different shifts/hours	18.32%	211
Better pay	31.25%	360
More interesting job duties	42.45%	489
Shorter shifts	40.28%	464
Longer shifts	0.43%	5
Better benefits	22.05%	254
Total Respondents: 1,152		

Q31 We would appreciate any feedback you want to provide about why you would or would not want to work at RCSCW:

Answered: 3,089 Skipped: 1,968

Q32 Do you volunteer?

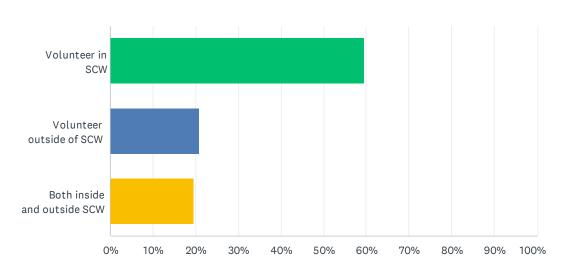
Answered: 4,543 Skipped: 514



ANSWER CHOICES	RESPONSES	
Yes	43.76%	1,988
No, and I don't plan to	37.42%	1,700
No, but I plan to in the next 12 months	18.82%	855
TOTAL		4,543

Q33 If you volunteer, do you

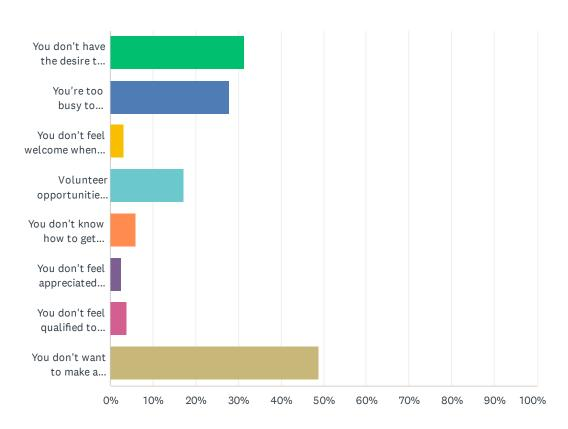
Answered: 2,654 Skipped: 2,403



ANSWER CHOICES	RESPONSES	
Volunteer in SCW	59.50%	1,579
Volunteer outside of SCW	20.84%	553
Both inside and outside SCW	19.67%	522
TOTAL		2,654

Q34 If you do not volunteer, and do not plan to volunteer, is it because (check all that apply):

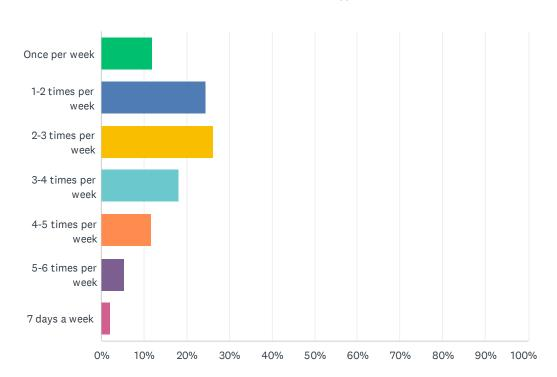




ANSWER CHOICES	RESPONSES	
You don't have the desire to volunteer	31.40%	714
You're too busy to volunteer	27.97%	636
You don't feel welcome when you try to volunteer	3.25%	74
Volunteer opportunities don't fit your schedule	17.33%	394
You don't know how to get started volunteering	6.02%	137
You don't feel appreciated when volunteering	2.51%	57
You don't feel qualified to volunteer	3.83%	87
You don't want to make a long-term commitment to volunteer	48.72%	1,108
Total Respondents: 2,274		

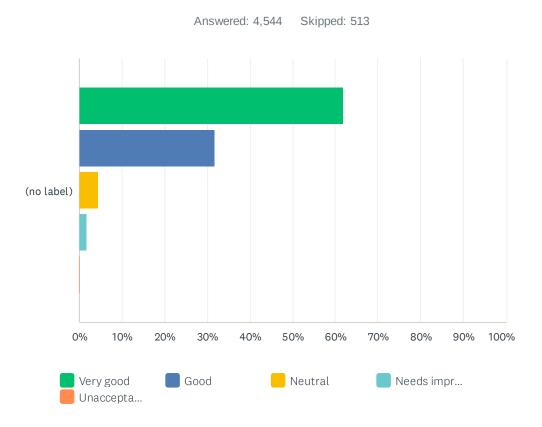
Q35 Ideally, how often per week would you like to spend time with friends?





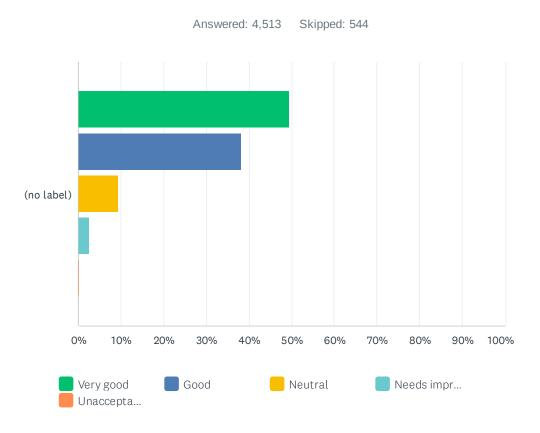
ANSWER CHOICES	RESPONSES	
Once per week	11.94%	536
1-2 times per week	24.59%	1,104
2-3 times per week	26.21%	1,177
3-4 times per week	18.11%	813
4-5 times per week	11.71%	526
5-6 times per week	5.32%	239
7 days a week	2.12%	95
TOTAL		4,490

Q36 How would you rate the variety of RCSCW's amenities?



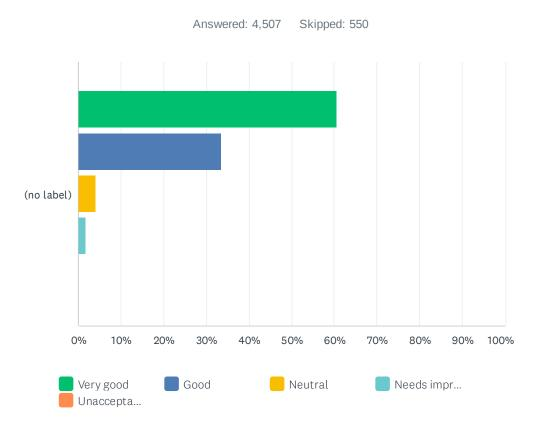
	VERY GOOD	GOOD	NEUTRAL	NEEDS IMPROVEMENT	UNACCEPTABLE	TOTAL	WEIGHTED AVERAGE	
(no label)	61.86% 2,811	31.73% 1,442	4.53% 206	1.74% 79	0.13% 6	4,544		4.53

Q37 How would you rate the staff/service at RCSCW's recreational amenities?



	VERY GOOD	GOOD	NEUTRAL	NEEDS IMPROVEMENT	UNACCEPTABLE	TOTAL	WEIGHTED AVERAGE	
(no label)	49.50% 2,234	38.16% 1,722	9.46% 427	2.66% 120	0.22% 10	4,513		4.34

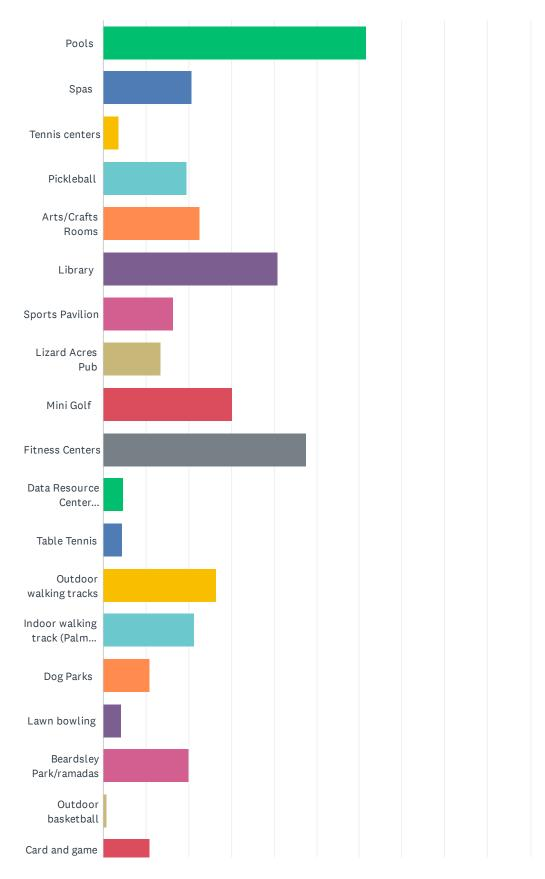
Q38 How would you rate the cleanliness of RCSCW's recreational amenities?



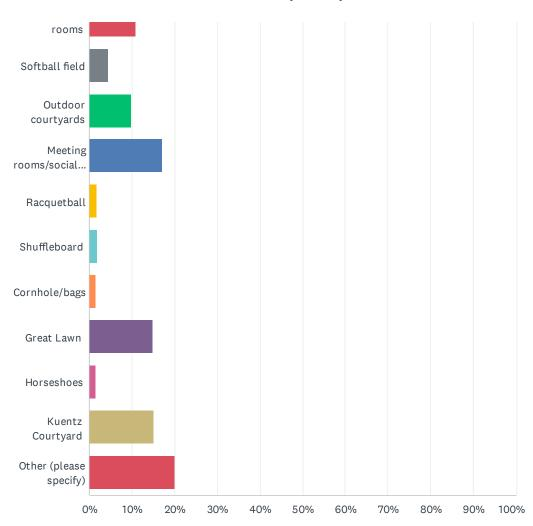
	VERY GOOD	GOOD	NEUTRAL	NEEDS IMPROVEMENT	UNACCEPTABLE	TOTAL	WEIGHTED AVERAGE	
(no label)	60.64% 2,733	33.55% 1,512	4.04% 182	1.73% 78	0.04%	4,507		4.53

Q39 Which amenities do you use the MOST? Select all that apply.





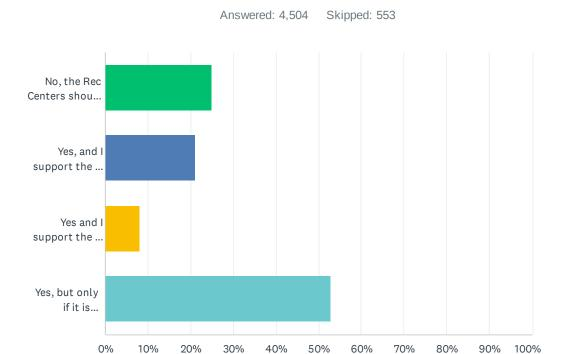
Master Plan Community Survey - 2021-2022



Master Plan Community Survey - 2021-2022

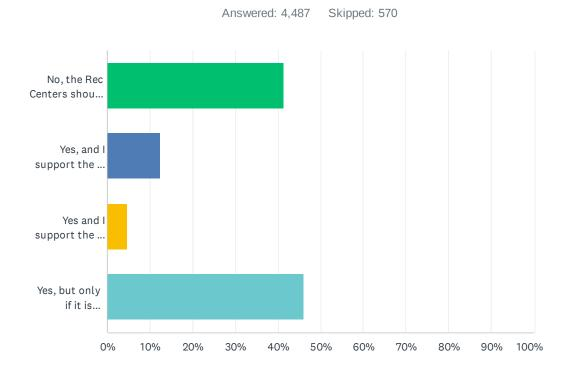
ANSWER CHOICES	RESPONSES	
Pools	61.66%	2,756
Spas	20.67%	924
Tennis centers	3.53%	158
Pickleball	19.53%	873
Arts/Crafts Rooms	22.57%	1,009
Library	41.03%	1,834
Sports Pavilion	16.44%	735
Lizard Acres Pub	13.45%	601
Mini Golf	30.22%	1,351
Fitness Centers	47.54%	2,125
Data Resource Center (Computer room in library)	4.68%	209
Table Tennis	4.45%	199
Outdoor walking tracks	26.51%	1,185
Indoor walking track (Palm Ridge)	21.32%	953
Dog Parks	10.94%	489
Lawn bowling	4.36%	195
Beardsley Park/ramadas	20.13%	900
Outdoor basketball	0.85%	38
Card and game rooms	10.94%	489
Softball field	4.41%	197
Outdoor courtyards	9.80%	438
Meeting rooms/social-summit halls	17.07%	763
Racquetball	1.61%	72
Shuffleboard	1.86%	83
Cornhole/bags	1.48%	66
Great Lawn	14.83%	663
Horseshoes	1.52%	68
Kuentz Courtyard	15.15%	677
Other (please specify)	19.96%	892
Total Respondents: 4,470		

Q40 Do you support RCSCW providing a casual dining establishment?



ANSWER CHOICES	RESPONSES	6
No, the Rec Centers should not be involved in this	24.84%	1,119
Yes, and I support the Rec Centers using Reserve funds to build it	21.11%	951
Yes and I support the Rec Centers using Member Dues to subsidize ongoing costs	8.17%	368
Yes, but only if it is self-sufficient (no RCSCW funds should be used)	52.86%	2,381
Total Respondents: 4,504		

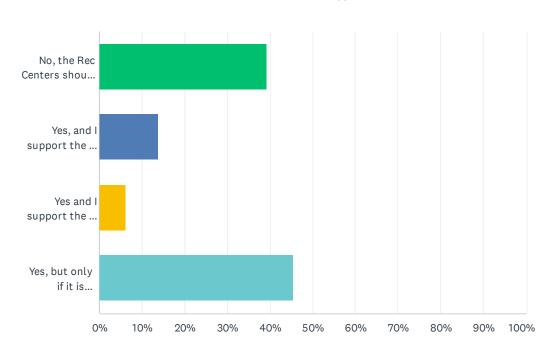
Q41 Do you support RCSCW providing a fine dining establishment?



ANSWER CHOICES	RESPONSES	;
No, the Rec Centers should not be involved in this	41.32%	1,854
Yes, and I support the Rec Centers using using Reserve funds to build it	12.46%	559
Yes and I support the Rec Centers using Member Dues to subsidize ongoing costs	4.68%	210
Yes, but only if it is self-sufficient (no RCSCW funds should be used)	46.13%	2,070
Total Respondents: 4,487		

Q42 Do you support RCSCW providing a bar/tavern?

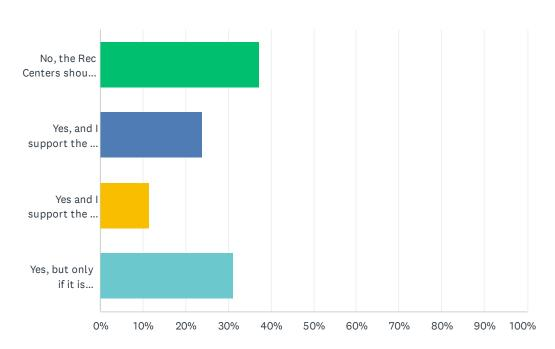




ANSWER CHOICES	RESPONSES	
No, the Rec Centers should not be involved in this	39.30%	1,774
Yes, and I support the Rec Centers using using Reserve funds to build it	13.85%	625
Yes and I support the Rec Centers using Member Dues to subsidize ongoing costs	6.25%	282
Yes, but only if it is self-sufficient (no RCSCW funds should be used)	45.44%	2,051
Total Respondents: 4,514		

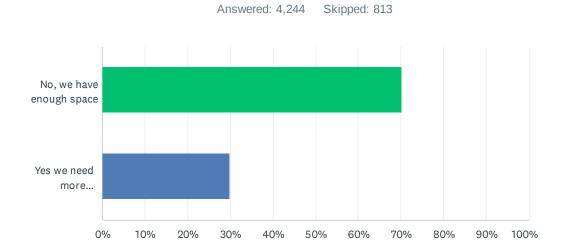
Q43 Do you support RCSCW providing covered pickleball courts?





ANSWER CHOICES	RESPONSES	6
No, the Rec Centers should not be involved in this	37.36%	1,612
Yes, and I support the Rec Centers using using Reserve funds to build it	23.96%	1,034
Yes and I support the Rec Centers using Member Dues to subsidize ongoing costs	11.54%	498
Yes, but only if it is self-sufficient (no RCSCW funds should be used)	31.10%	1,342
Total Respondents: 4,315		

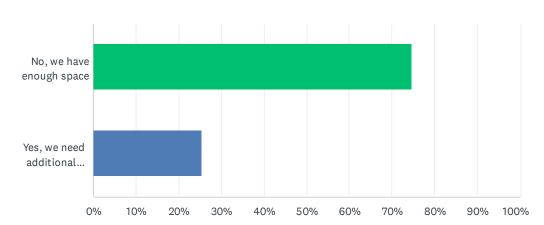
Q44 Do you support RCSCW using funds to build additional multipurpose meeting/club/classroom space?



ANSWER CHOICES	RESPONSES	
No, we have enough space	70.12%	2,976
Yes we need more multipurpose space	29.88%	1,268
TOTAL		4,244

Q45 Do you support RCSCW using funds to build additional outdoor gathering spaces?





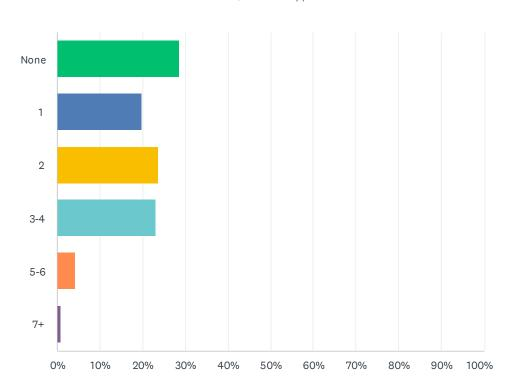
ANSWER CHOICES	RESPONSES	
No, we have enough space	74.53%	3,233
Yes, we need additional outdoor gathering spaces	25.47%	1,105
TOTAL		4,338

Q46 In what areas do you think RCSCW could improve amenities the most?

Answered: 2,101 Skipped: 2,956

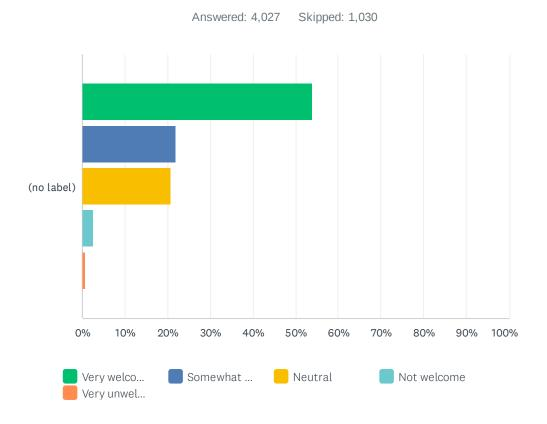
Q47 How many Chartered Clubs do you participate in?





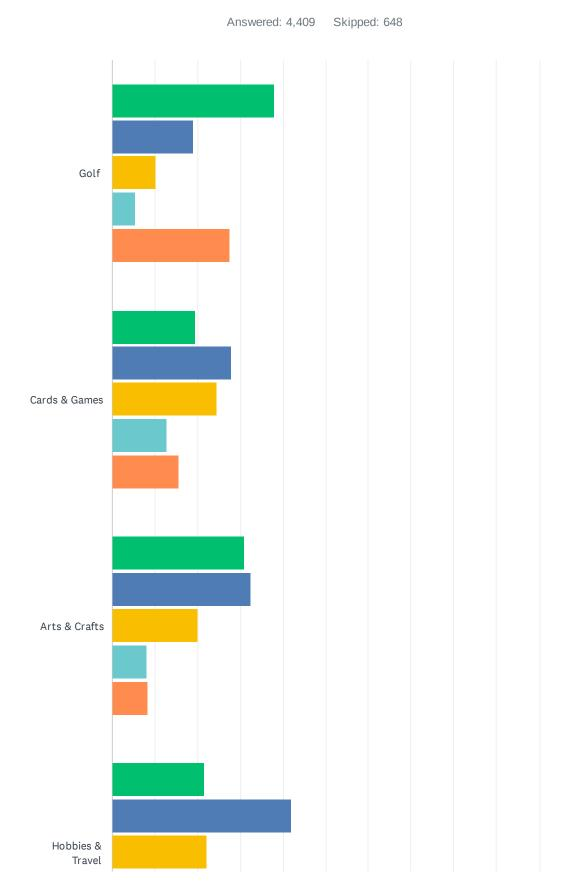
ANSWER CHOICES	RESPONSES	
None	28.49%	1,281
1	19.77%	889
2	23.64%	1,063
3-4	23.08%	1,038
5-6	4.23%	190
7+	0.80%	36
TOTAL		4,497

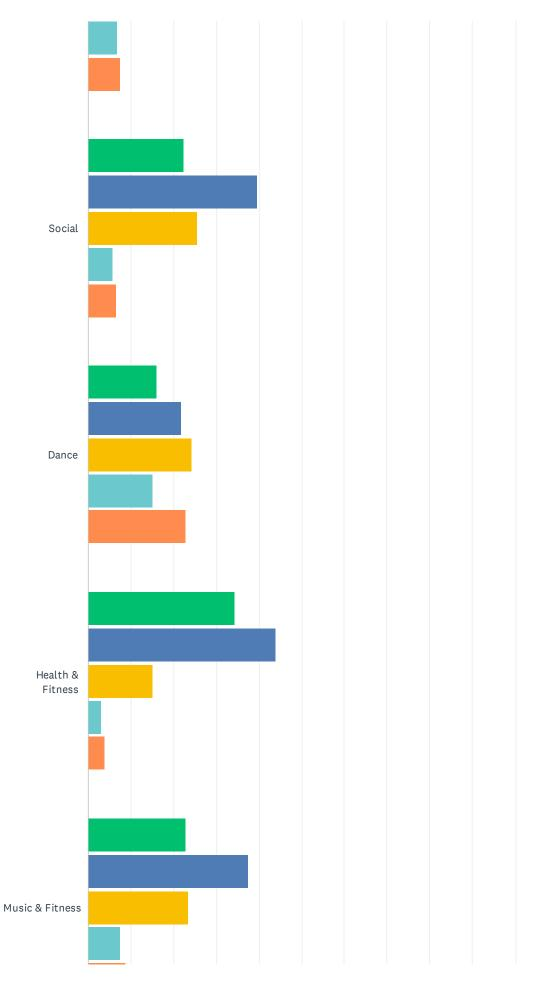
Q48 Have you felt welcome in the Chartered Clubs?



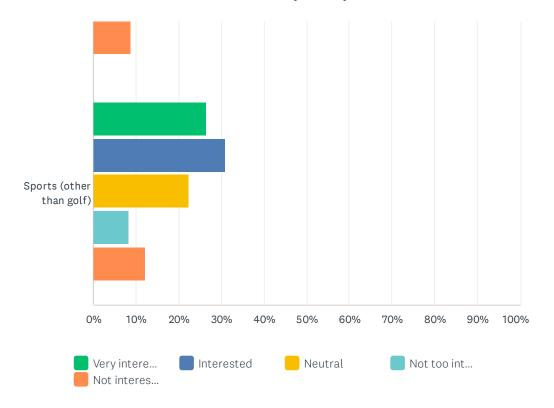
	VERY WELCOME	SOMEWHAT WELCOME	NEUTRAL	NOT WELCOME	VERY UNWELCOME	TOTAL	WEIGHTED AVERAGE
(no label)	53.99% 2,174	21.95% 884	20.78% 837	2.58% 104	0.70% 28	4,027	4.26

Q49 What kind of Chartered Clubs MOST interest you (whether or not you are currently involved)?





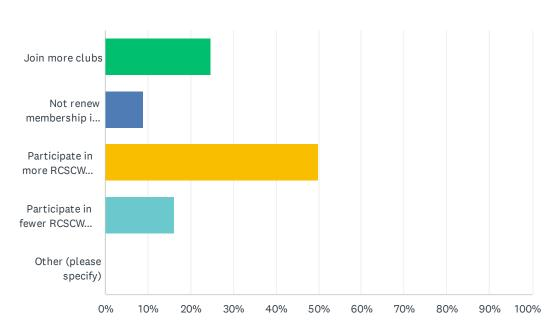
Master Plan Community Survey - 2021-2022



	VERY INTERESTED	INTERESTED	NEUTRAL	NOT TOO INTERESTED	NOT INTERESTED AT ALL	TOTAL	WEIGHTED AVERAGE
Golf	37.93% 1,258	19.02% 631	10.34% 343	5.31% 176	27.40% 909	3,317	3.35
Cards & Games	19.41% 552	27.88% 793	24.47% 696	12.73% 362	15.51% 441	2,844	3.23
Arts & Crafts	30.99% 980	32.51% 1,028	20.15% 637	8.13% 257	8.22% 260	3,162	3.70
Hobbies & Travel	21.62% 642	42.10% 1,250	22.13% 657	6.74% 200	7.41% 220	2,969	3.64
Social	22.45% 686	39.61% 1,210	25.56% 781	5.70% 174	6.68% 204	3,055	3.65
Dance	16.00% 436	21.83% 595	24.26% 661	15.08% 411	22.83% 622	2,725	2.93
Health & Fitness	34.32% 1,177	43.89% 1,505	15.05% 516	3.00% 103	3.73% 128	3,429	4.02
Music & Fitness	22.77% 653	37.52% 1,076	23.54% 675	7.39% 212	8.79% 252	2,868	3.58
Sports (other than golf)	26.41% 789	30.83% 921	22.46% 671	8.24% 246	12.05% 360	2,987	3.51

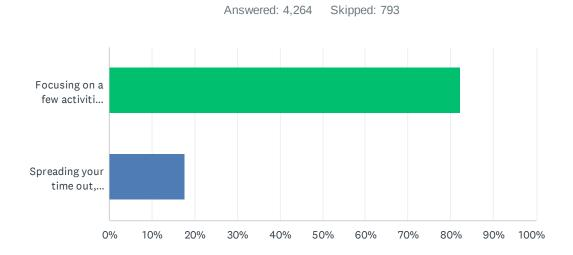
Q50 In the next 12 months, are you likely to:





ANSWER CHOICES	RESPONSES	
Join more clubs	24.81%	899
Not renew membership in some of your clubs	9.05%	328
Participate in more RCSCW Special Events	49.85%	1,806
Participate in fewer RCSCW Special Events	16.28%	590
Other (please specify)	0.00%	0
TOTAL		3,623

Q51 Are you the type of person who enjoys:



ANSWER CHOICES	RESPONSES	
Focusing on a few activities and spending most of your time doing those activities	82.29%	3,509
Spreading your time out, trying a lot of new activities	17.71%	755
TOTAL		4,264

Q52 What is your preferred way to try a variety of different activities:

By joining different clubs

By visiting various club...

participatin...

Ву

0%

10%

20%

30%

40%

50%

60%

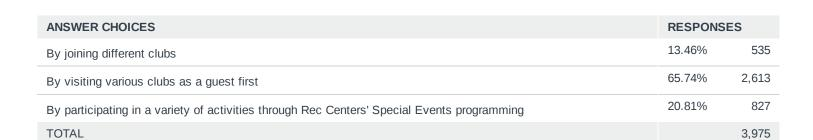
70%

80%

90%

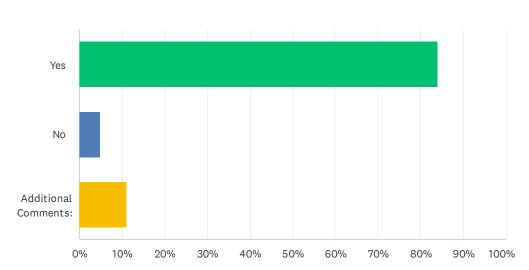
100%





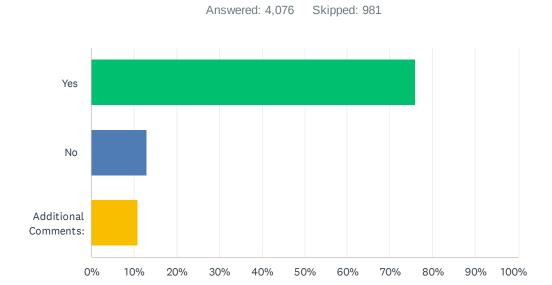
Q53 Do you feel the chartered clubs you belong to offer enough variety to keep you interested?





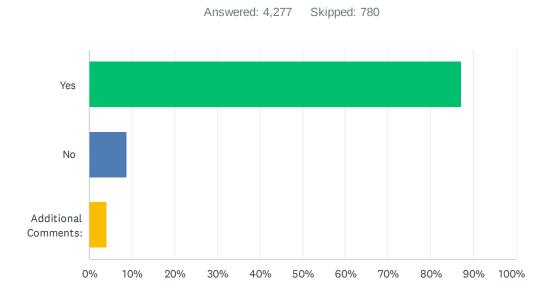
ANSWER CHOICES	RESPONSES
Yes	84.01% 3,226
No	4.92% 189
Additional Comments:	11.07% 425
TOTAL	3,840

Q54 Do you feel RCSCW's Special Events offer enough programing to keep you interested?



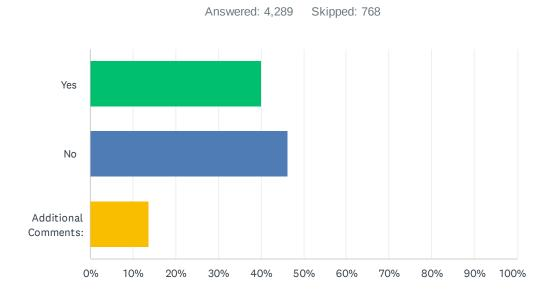
ANSWER CHOICES	RESPONSES
Yes	75.93% 3,095
No	13.10% 534
Additional Comments:	10.97% 447
TOTAL	4,076

Q55 Do you believe the RCSCW offers enough activities/services for your age group?



ANSWER CHOICES	RESPONSES	
Yes	87.19%	3,729
No	8.74%	374
Additional Comments:	4.07%	174
TOTAL		4,277

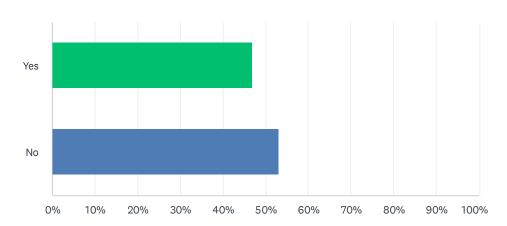
Q56 Should Chartered Clubs be charged a small percentage of their membership dues to offset some of the operational/maintenance costs for their club space?



ANSWER CHOICES	RESPONSES	
Yes	40.03%	1,717
No	46.30%	1,986
Additional Comments:	13.66%	586
TOTAL		4,289

Q57 Do you golf RCSCW courses?

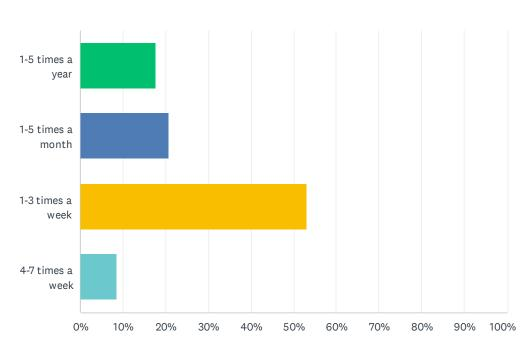




ANSWER CHOICES	RESPONSES	
Yes	46.89%	2,108
No	53.11%	2,388
TOTAL		4,496

Q58 How often do you golf RCSCW courses?

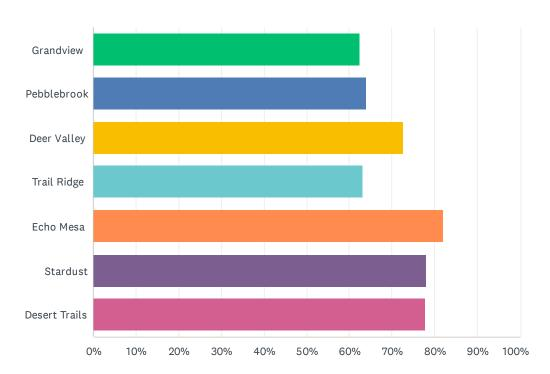




ANSWER CHOICES	RESPONSES	
1-5 times a year	17.72%	369
1-5 times a month	20.61%	429
1-3 times a week	53.07%	1,105
4-7 times a week	8.60%	179
TOTAL		2,082

Q59 Which RCSCW courses do you golf? (Check all that apply).

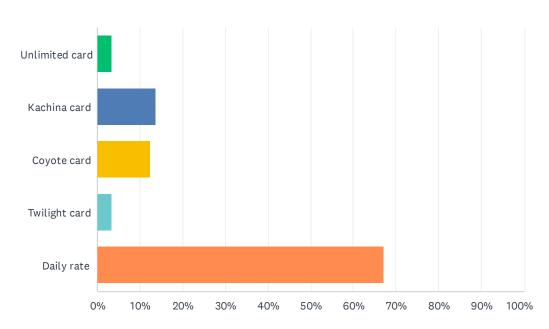




ANSWER CHOICES	RESPONSES	
Grandview	62.55%	1,301
Pebblebrook	64.04%	1,332
Deer Valley	72.69%	1,512
Trail Ridge	63.13%	1,313
Echo Mesa	82.16%	1,709
Stardust	78.03%	1,623
Desert Trails	77.84%	1,619
Total Respondents: 2,080		

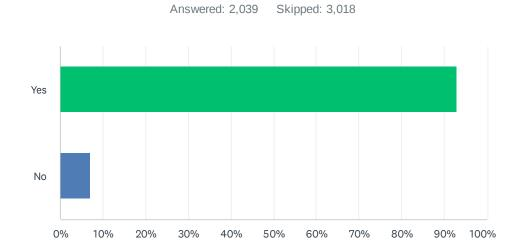
Q60 How do you pay for your golf

Answered: 2,075 Skipped: 2,982



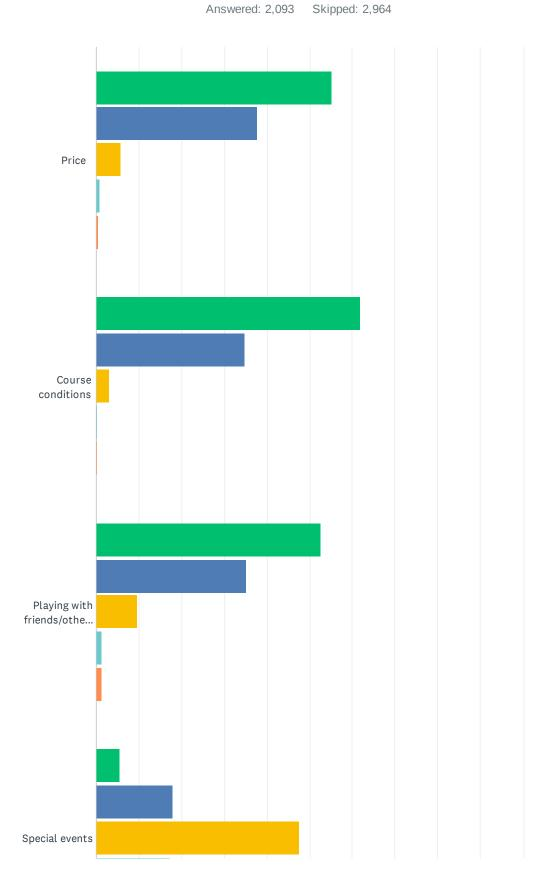
ANSWER CHOICES	RESPONSES	
Unlimited card	3.47%	72
Kachina card	13.64%	283
Coyote card	12.39%	257
Twilight card	3.33%	69
Daily rate	67.18%	1,394
TOTAL		2,075

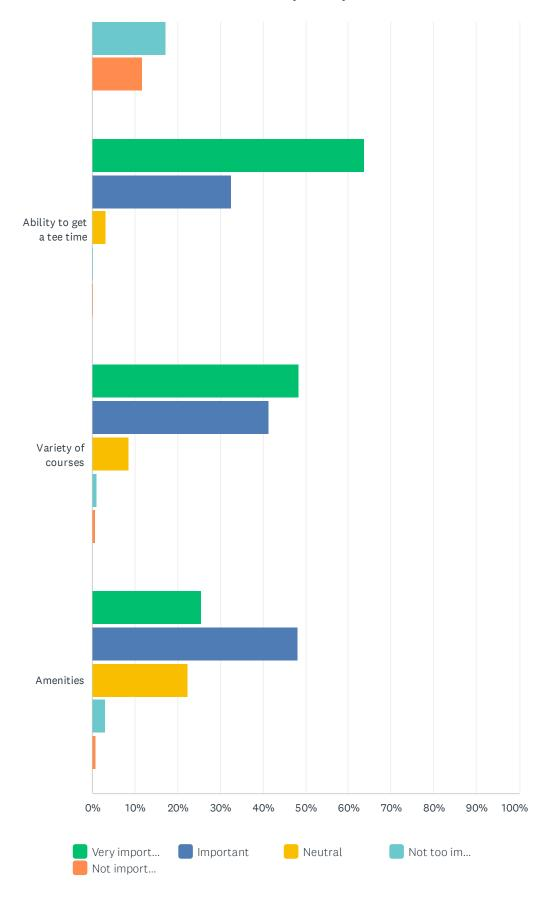
Q61 Do you think RCSCW golf fees are a good value?



ANSWER CHOICES	RESPONSES	
Yes	93.04%	1,897
No	6.96%	142
TOTAL		2,039

Q62 When considering golfing on RCSCW courses, please rate how important these factors are for you.

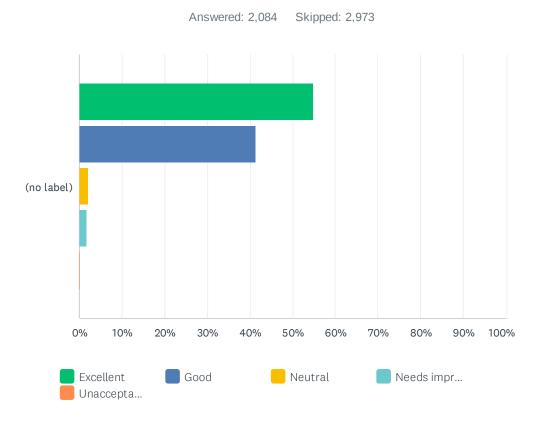




Master Plan Community Survey - 2021-2022

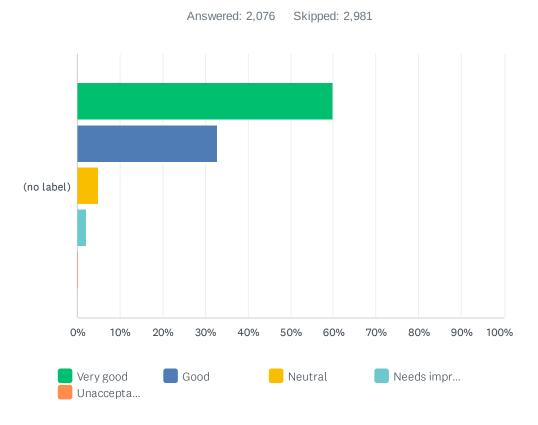
	VERY IMPORTANT	IMPORTANT	NEUTRAL	NOT TOO IMPORTANT	NOT IMPORTANT AT ALL	TOTAL	WEIGHTED AVERAGE
Price	55.19% 1,138	37.83% 780	5.67% 117	0.87% 18	0.44%	2,062	4.46
Course conditions	61.84% 1,277	34.77% 718	2.91% 60	0.29%	0.19%	2,065	4.58
Playing with friends/other SCW residents	52.61% 1,089	35.22% 729	9.61% 199	1.35% 28	1.21% 25	2,070	4.37
Special events	5.58% 107	17.90% 343	47.55% 911	17.33% 332	11.64% 223	1,916	2.88
Ability to get a tee time	63.72% 1,319	32.61% 675	3.09% 64	0.29%	0.29% 6	2,070	4.59
Variety of courses	48.44% 994	41.42% 850	8.53% 175	1.02% 21	0.58% 12	2,052	4.36
Amenities	25.62% 510	48.17% 959	22.30% 444	3.01% 60	0.90% 18	1,991	3.95

Q63 How well do you think RCSCW's seven golf courses are maintained?



	EXCELLENT	GOOD	NEUTRAL	NEEDS IMPROVEMENT	UNACCEPTABLE	TOTAL	WEIGHTED AVERAGE	
(no label)	54.75% 1,141	41.27% 860	2.16% 45	1.63% 34	0.19% 4	2,084		4.49

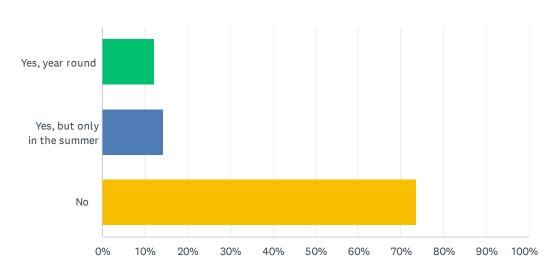
Q64 How do you feel about the friendliness and professionalism of the pro shop staff members?



	VERY GOOD	GOOD	NEUTRAL	NEEDS IMPROVEMENT	UNACCEPTABLE	TOTAL	WEIGHTED AVERAGE	
(no label)	59.97% 1,245	32.80% 681	4.91% 102	2.12% 44	0.19% 4	2,076		4.50

Q65 Do you golf outside of RCSCW courses?

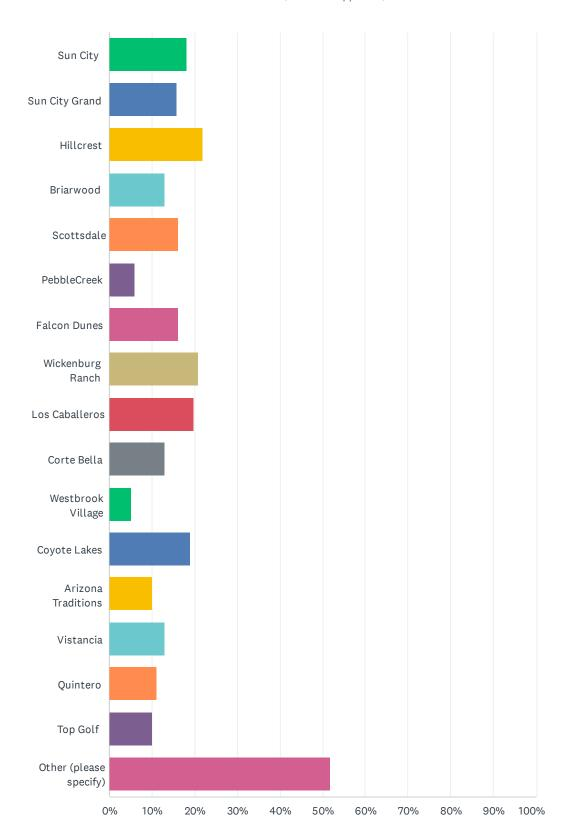




ANSWER CHOICES	RESPONSES	
Yes, year round	12.08%	528
Yes, but only in the summer	14.36%	628
No	73.56%	3,216
TOTAL		4,372

Q66 Where do you golf outside of RCSCW? Select all that apply.



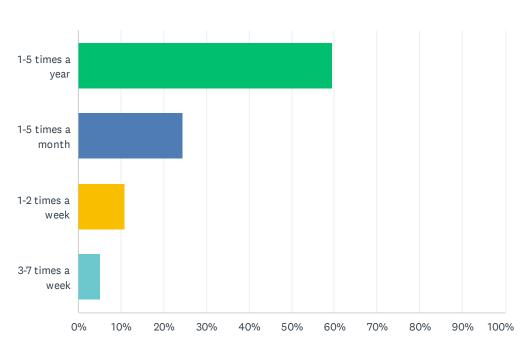


Master Plan Community Survey - 2021-2022

ANSWER CHOICES	RESPONSES	
Sun City	18.18%	200
Sun City Grand	15.82%	174
Hillcrest	21.91%	241
Briarwood	13.09%	144
Scottsdale	16.27%	179
PebbleCreek	5.91%	65
Falcon Dunes	16.18%	178
Wickenburg Ranch	20.91%	230
Los Caballeros	19.82%	218
Corte Bella	13.00%	143
Westbrook Village	5.09%	56
Coyote Lakes	18.91%	208
Arizona Traditions	10.00%	110
Vistancia	13.09%	144
Quintero	11.18%	123
Top Golf	10.00%	110
Other (please specify)	51.82%	570
Total Respondents: 1,100		

Q67 How often do you golf outside of SCW?





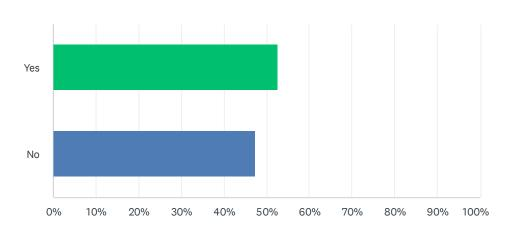
ANSWER CHOICES	RESPONSES	
1-5 times a year	59.44%	677
1-5 times a month	24.50%	279
1-2 times a week	10.89%	124
3-7 times a week	5.18%	59
TOTAL	2	1,139

Q68 Why do you golf outside of SCW?

Answered: 1,034 Skipped: 4,023

Q69 Are you familiar with Top Golf?

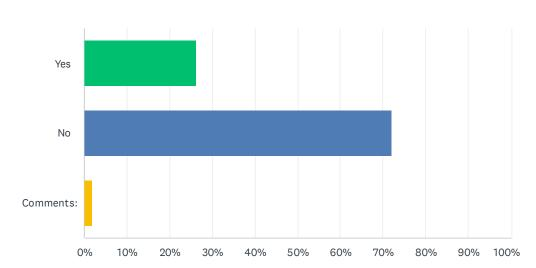




ANSWER CHOICES	RESPONSES	
Yes	52.72%	2,287
No	47.28%	2,051
TOTAL		4,338

Q70 Have you played at a Top Golf before?

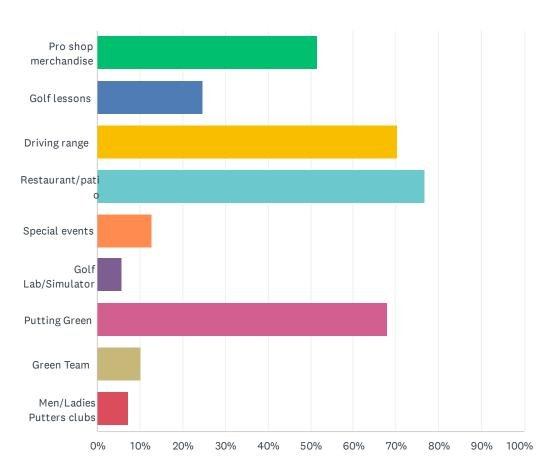




ANSWER CHOICES	RESPONSES
Yes	26.17% 1,126
No	71.97% 3,096
Comments:	1.86% 80
TOTAL	4,302

Q71 Do you partake in any of these other golf-related activities? Select all that apply.

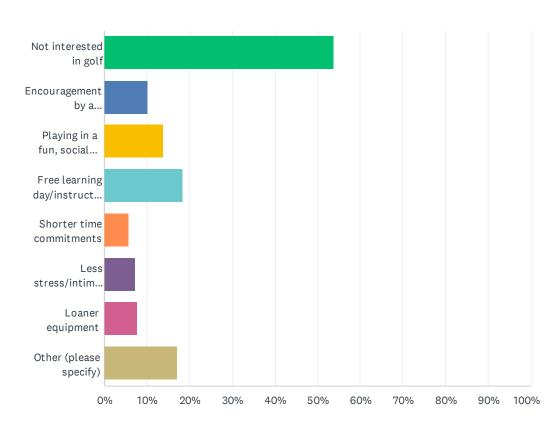




ANSWER CHOICES	RESPONSES	
Pro shop merchandise	51.54%	1,453
Golf lessons	24.65%	695
Driving range	70.38%	1,984
Restaurant/patio	76.76%	2,164
Special events	12.81%	361
Golf Lab/Simulator	5.82%	164
Putting Green	68.11%	1,920
Green Team	10.29%	290
Men/Ladies Putters clubs	7.24%	204
Total Respondents: 2,819		

Q72 If you do not golf, what would encourage you to take up golf in SCW? Select all that apply.

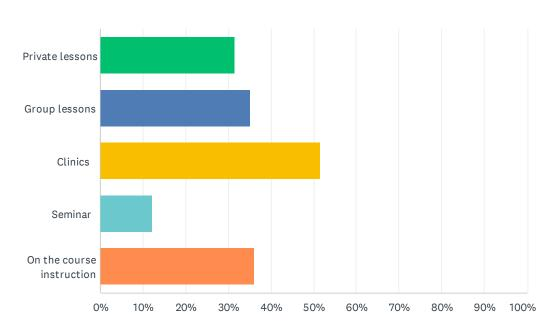




ANSWER CHOICES	RESPONSES	
Not interested in golf	53.82%	1,465
Encouragement by a friend/spouse	10.14%	276
Playing in a fun, social event with friends	13.92%	379
Free learning day/instruction/introduction	18.37%	500
Shorter time commitments	5.80%	158
Less stress/intimidation	7.27%	198
Loaner equipment	7.68%	209
Other (please specify)	17.16%	467
Total Respondents: 2,722		

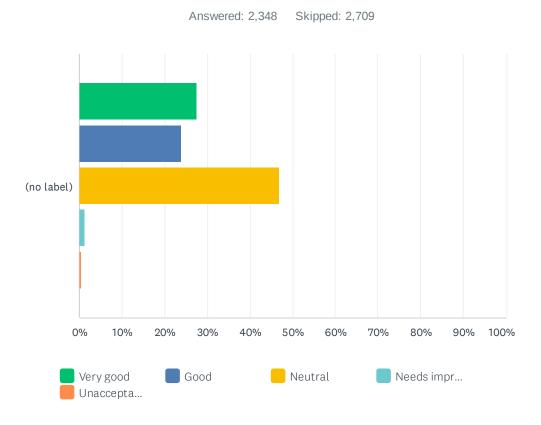
Q73 What kind of golf instruction would you like to see more of in the future? Select all that apply.





ANSWER CHOICES	RESPONSES	
Private lessons	31.49%	644
Group lessons	35.26%	721
Clinics	51.69%	1,057
Seminar	12.22%	250
On the course instruction	35.99%	736
Total Respondents: 2,045		

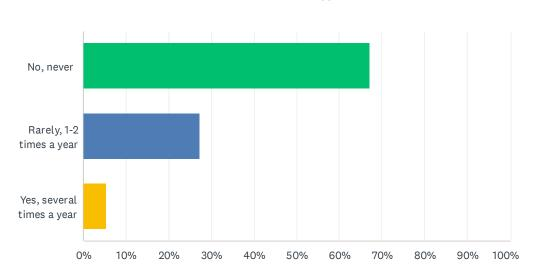
Q74 How do you feel about the friendliness and professionalism of the golf pro/lesson providers?



	VERY GOOD	GOOD	NEUTRAL	NEEDS IMPROVEMENT	UNACCEPTABLE	TOTAL	WEIGHTED AVERAGE	
(no label)	27.60% 648	23.94% 562	46.93% 1,102	1.19% 28	0.34% 8	2,348		3.77

Q75 Do you attend Governing Board Meetings?

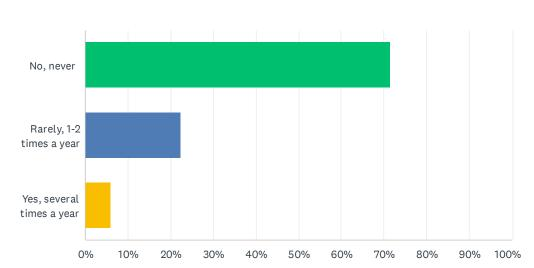




ANSWER CHOICES	RESPONSES	
No, never	67.22%	2,972
Rarely, 1-2 times a year	27.35%	1,209
Yes, several times a year	5.43%	240
TOTAL		4,421

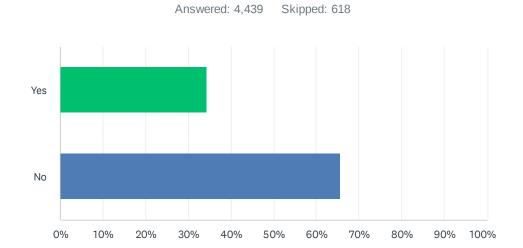
Q76 Do you attend Committee Meetings





ANSWER CHOICES	RESPONSES
No, never	71.53% 3,161
Rarely, 1-2 times a year	22.43% 991
Yes, several times a year	6.04% 267
TOTAL	4,419

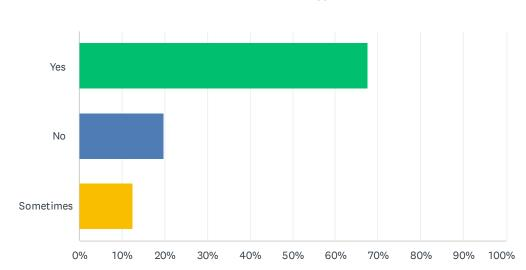
Q77 Have you watched a Board/Committee meeting on the RCSCW YouTube channel?



ANSWER CHOICES	RESPONSES	
Yes	34.29%	1,522
No	65.71%	2,917
TOTAL		4,439

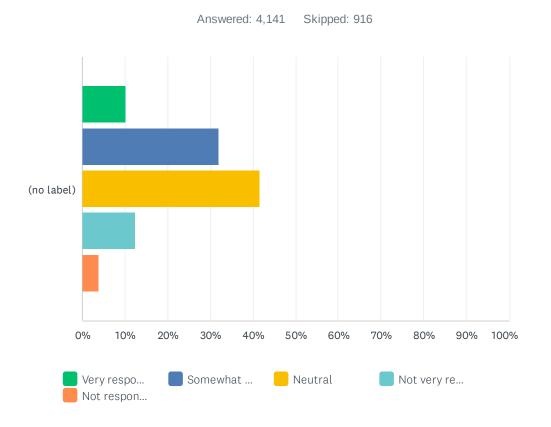
Q78 Do you vote in Governing Board elections?





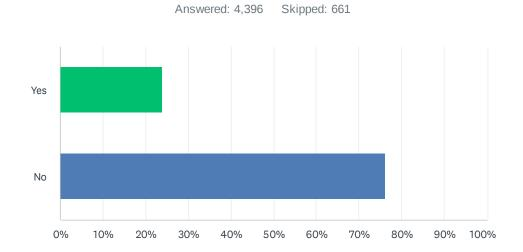
ANSWER CHOICES	RESPONSES	
Yes	67.57%	2,992
No	19.81%	877
Sometimes	12.62%	559
TOTAL		4,428

Q79 How responsive do you feel the Governing Board is to members' needs?



	VERY RESPONSIVE	SOMEWHAT RESPONSIVE	NEUTRAL	NOT VERY RESPONSIVE	NOT RESPONSIVE	TOTAL	WEIGHTED AVERAGE
(no	10.24%	31.95%	41.49%	12.39%	3.94%		
label)	424	1,323	1,718	513	163	4,141	3.32

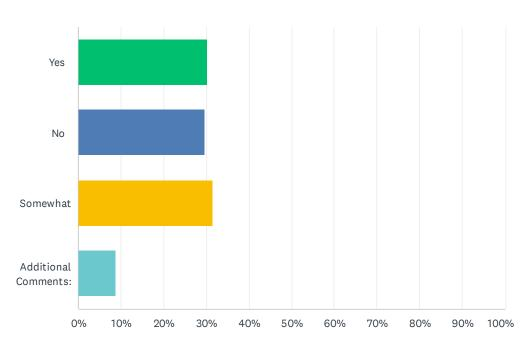
Q80 Have you ever reached out to the Governing Board with a question/concern?



ANSWER CHOICES	RESPONSES	
Yes	23.79%	1,046
No	76.21%	3,350
TOTAL		4,396

Q81 Do you feel the Governing Board was responsive to your questions/concerns?

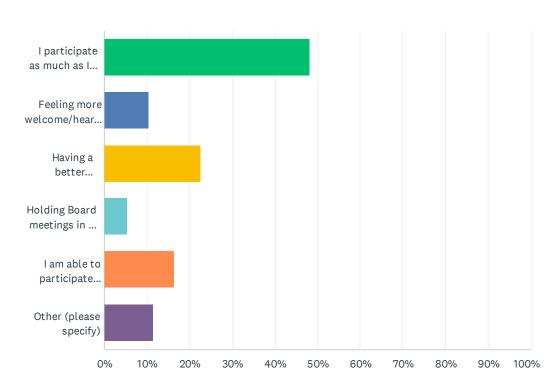




ANSWER CHOICES	RESPONSES	
Yes	30.18%	316
No	29.61%	310
Somewhat	31.52%	330
Additional Comments:	8.69%	91
TOTAL		1,047

Q82 What would encourage you to participate more in Board/Committee meetings? Select all that apply.

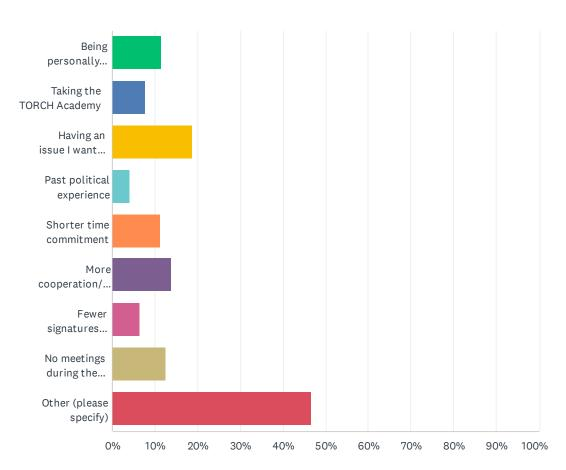




ANSWER CHOICES	RESPONSES	
I participate as much as I want at this time	48.16%	1,854
Feeling more welcome/heard by the Board	10.52%	405
Having a better understanding about what the Board is doing	22.57%	869
Holding Board meetings in the evenings	5.35%	206
I am able to participate digitally, which is enough	16.52%	636
Other (please specify)	11.51%	443
Total Respondents: 3,850		

Q83 What would encourage you to run for the Board/volunteer for a Committee seat? Select all that apply.





ANSWER CHOICES	RESPONSES	
Being personally asked	11.53%	244
Taking the TORCH Academy	7.70%	163
Having an issue I want to resolve	18.76%	397
Past political experience	3.97%	84
Shorter time commitment	11.20%	237
More cooperation/professionalism on the Board	13.89%	294
Fewer signatures during the petition process	6.33%	134
No meetings during the summer	12.62%	267
Other (please specify)	46.60%	986
Total Respondents: 2,116		